Al	NNUAL REPORT CHECKLIST	FISCAL YEAR ENDED: 12/31/23
	ROVIDER(S): skaton	
	CRC(S):	
Ε	skaton Village Carmichael	
	ROVIDER CONTACT PERSON: sarey Howell	
TE	ELEPHONE NUMBER:	E-MAIL ADDRESS:
(9	916) 334-0810	Carey.Howell@eskaton.org
<b>Z</b>	the Department.  ✓ The provider is maintaining the required	e <i>Officer</i> that:
	refund reserve.	
Z	Evidence of the provider's fidelity bond, as req	uired by H&SC section 1789.8.
	Provider's audited financial statements, with a opinion thereon.	n accompanying certified public accountant's
Ø	Provider's audited reserve reports (prepared o certified public accountant's opinion thereon. (required disclosures attached (H&SC section 1	NOTE: Form 5-5 must be signed and have the
	"Continuing Care Retirement Community Discl	osure Statement" for <b>each</b> community.
	Form 7-1, "Report on CCRC Monthly Service F	ees" for <b>each</b> community.
	Form 9-1, "Calculation of Refund Reserve Amo	ount", if applicable.
	Key Indicators Report (signed by CEO or CFO provider's annual report)). The KIR may be su	(or by the authorized person who signed the bmitted along with the annual report, but is not

required until 30 days later.

# PART 1 RESIDENT POPULATION AND ANNUAL PROVIDER FEE

### **FORM 1-1:RESIDENT POPULATION**

Line	Continuing Care Residents	TOTAL				
[1]	Number at beginning of fiscal year	363				
[2]	Number at end of fiscal year	350				
[3]	Total Lines 1 and 2	713 x.50				
[4]	Multiply Line 3 by ".50" and enter result on Line 5.	λ.00				
[5]	Mean number of continuing care residents	357				
All Residents						
[6]	Number at beginning of fiscal year	439				
[7]	Number at end of fiscal year	439				
[8]	Total Lines 6 and 7	878 x.50				
[9]	Multiply Line 8 by ".50" and enter result on Line 10.					
[10]	Mean number of <i>all</i> residents	439				
[11]	Divide the mean number of continuing care residents (Line 5) by the mean number of <i>all</i> residents (Line 10) and enter the result (round to two decimal places).	81				

# ESKATON VILLAGE CARMICHAEL Calculation of Nonresident Reimbursement December 31, 2023

	Independent	Assisted	Skilled	Total
Contract Residents @ 12/31/22 Contract Residents @ 12/31/23	339 338	17 8	7 4	363 350
Total	677	25	11	713
Mean	338.5	12.5	5.5	356.5
All Residents @ 12/31/22 All Residents @ 12/31/23	348 345	58 59	33 35	439 439
Total	693	117	68	878
Mean	346.5	58.5	34.0	439.0
% Contract Residents to Total Residents	97.69%	21.37%	16.18%	81.21%
% Non Contract residents to Total Residents	2.31%	78.63%	83.82%	18.79%

#### 2023 CASH RECEIPTS

Independent Living (Contract Residents)21,417,000Net Independent Living (Non-Contract Residents)506,000Total Independent Living Cash Receipts21,923,000

Assisted Living (Contract Residents)
Net Assisted Living (Non-Contract Residents)
Total Assisted Living Cash Receipts

1,082,000 **3,980,000** 5,062,000

Skilled Nursing (Contract Residents) Net Skilled Nursing (Non-Contract Residents) Total Skilled Nursing Cash Receipts 1,219,000 **6,318,000** 7,537,000

Total Non-Contract Resident Cash Receipts

10,804,000

### **FORM 1-2: ANNUAL PROVIDER FEE**

Line		TOTAL					
[1]	Total Operating Expenses (including depreciation and debt service - interest only)	32,394,000.00					
[a]	Depreciation	2,919,000.00					
[b]	Debt Service (Interest Only)	1,539,000.00					
[2]	Subtotal (add Line 1a and 1b)	4,458,000.00					
[3]	Subtract Line 2 from Line 1 and enter result.	27,936,000.00					
[4]	Percentage allocated to continuing care residents (Form 1-1, Line 11)	0.81					
[5]	Total Operating Expense for Continuing Care Residents (multiply Line 3 by Line 4)	22,628,000.00					
[6]	Total Amount Due (multiply Line 5 by .001)	\$ 22,628.00					
PROV	PROVIDER: Eskaton						
COMM	IUNITY: Eskaton Village Carmichael						

# PART 2 CERTIFICATION BY CHIEF EXECUTIVE OFFICER

### **CERTIFICATION BY CHIEF EXECUTIVE OFFICER**

As required by the Continuing Care Contract Statutes, I hereby certify that:

- The annual reserve reports and any amendments thereto are correct to the best of my knowledge.
- Each continuing care contract form in use or offered to new residents has been approved by the Department.
- As of the date of my certification, the provider is maintaining the required liquid reserve and, if applicable, the required refund reserve.

Dated:

Sheri Peifer, Chief Executive Officer

# PART 3 EVIDENCE OF FIDELITY BOND



### **INSURANCE BINDER**

DATE (MM/DD/YYYY) 3/6/2024

THIS BINDER IS A TEMPO	RARY INSURANCE CONTRACT, SUBJE	CT TO THE CONDITI	ONS SHOW	VN ON PAGE	2 OF THIS	FORM.	
AGENCY		COMPANY			BINDER		
The Liberty Company Insura	nce Brokers	Twin City Fire	íns Co		B24362	22026	
Lic #0D79653		DATE	TIVE	IME	DAT	EXPIRATION	TIME
5955 De Soto Ave, Ste 250				X AM	2.41	х	
	91367	1/1/2024	12:01	PM	1/1/2		NOON
PHONE (A/C, No, Ext): (888)918-3960	FAX (A/C, No):	THIS BINDER IS ISSU		D COVERAGE IN			<u> </u>
CODE:	SUB CODE:	PER EXPIRING POLICE	CY #: <b>57HC</b> 0	29972724			
AGENCY CUSTOMER ID: 00167785	·	DESCRIPTION OF OPERAT	TIONS / VEHIC	ES / PROPERTY	(Including Loc	ation)	
INSURED AND MAILING ADDRESS		Healthcare. Ind		Living/As	ssisted L	iving/Skil	lled
Eskaton Properties, Inc.		Nursing Facilit	ies				
5105 Manzanita Avenue							
Carmichael CA	95608						
COVERAGES					LIMIT	rs	
TYPE OF INSURANCE	COVERAGE / FOR	MS		DEDUCTIBLE	COINS %	AMOUI	NT
PROPERTY CAUSES OF LOSS			$\exists$				
BASIC BROAD SPEC							
GENERAL LIABILITY			Ţ	EACH OCCURRE	ENCE	\$	
COMMERCIAL GENERAL LIABILITY				DAMAGE TO RENTED PREMIS	SES	\$	
CLAIMS MADE OCCUR				MED EXP (Any or	ne person)	\$	
				PERSONAL & AL	OV INJURY	\$	
				GENERAL AGGR	REGATE	\$	
	RETRO DATE FOR CLAIMS MADE:			PRODUCTS - CO	OMP/OP AGG	\$	
VEHICLE LIABILITY				COMBINED SING	GLE LIMIT	\$	
ANY AUTO				BODILY INJURY (	(Per person)	\$	
ALL OWNED AUTOS				BODILY INJURY (	(Per accident)	\$	
SCHEDULED AUTOS				PROPERTY DAMAGE		\$	
HIRED AUTOS			]	MEDICAL PAYME	ENTS	\$	
NON-OWNED AUTOS				PERSONAL INJURY PROT		\$	
H				UNINSURED MC	TORIST	\$	
	<u> </u>					\$	
VEHICLE PHYSICAL DAMAGE DED	ALL VEHICLES SCHEDULED VEH	IICLES		ACTUAL CA	ASH VALUE	4	
COLLISION:				STATED AN	MOUNT	\$	
OTHER THAN COL:							
GARAGE LIABILITY			}	AUTO ONLY - EA	A ACCIDENT	\$	
ANY AUTO			-	OTHER THAN AU			
<u> </u>			}		CH ACCIDENT	\$	
EXCESS LIABILITY					AGGREGATE	\$	
			-	EACH OCCURRE	ENCE	\$	
UMBRELLA FORM			}	AGGREGATE		\$	
OTHER THAN UMBRELLA FORM	RETRO DATE FOR CLAIMS MADE:			SELF-INSURED		\$	
WORKER'S COMPENSATION			}	PER STATU			
AND			}	E.L. EACH ACCII		\$	
EMPLOYER'S LIABILITY			}	E.L. DISEASE - E		\$	
Crime - Coverage	 Part Limits & Retention:			E.L. DISEASE - F	POLICY LIMIT	\$	
CONDITIONS / Employee Theft	rate nimites & refelicion:		}	FEES		\$	
OTHER \$1,000,000			}	TAXES	FAL DOES!	\$	
\$25,000 NAME & ADDRESS				ESTIMATED TO	IAL PREMIUM	\$	
INAMIE & ADDRESS	1	MORTOACES	455:	IONIAL INICUIDES			
	}	MORTGAGEE	H ADDIT	IONAL INSURED			
LOSS PAYEE LOAN #:							
	<u> </u>	AUTHORIZED REPRESENTA	ATIVE				
		Brent Nishikawa/PB/	ABU				
				OPD COPP	ODATION	A II	

AGENCY CUSTOMER ID: 00167785

### **CONDITIONS**

This Company binds the kind(s) of insurance stipulated on page 1 of this form. The Insurance is subject to the terms, conditions and limitations of the policy(ies) in current use by the Company.

This binder may be cancelled by the Insured by surrender of this binder or by written notice to the Company stating when cancellation will be effective. This binder may be cancelled by the Company by notice to the Insured in accordance with the policy conditions. This binder is cancelled when replaced by a policy. If this binder is not replaced by a policy, the Company is entitled to charge a premium for the binder according to the Rules and Rates in use by the Company.

#### Applicable in Arizona

Binders are effective for no more than ninety (90) days.

#### Applicable in California

When this form is used to provide insurance in the amount of one million dollars (\$1,000,000) or more, the title of the form is changed from "Insurance Binder" to "Cover Note".

#### **Applicable in Colorado**

With respect to binders issued to renters of residential premises, home owners, condo unit owners and mobile home owners, the insurer has thirty (30) business days, commencing from the effective date of coverage, to evaluate the issuance of the insurance policy.

### Applicable in Delaware

The mortgagee or Obligee of any mortgage or other instrument given for the purpose of creating a lien on real property shall accept as evidence of insurance a written binder issued by an authorized insurer or its agent if the binder includes or is accompanied by: the name and address of the borrower; the name and address of the lender as loss payee; a description of the insured real property; a provision that the binder may not be canceled within the term of the binder unless the lender and the insured borrower receive written notice of the cancellation at least ten (10) days prior to the cancellation; except in the case of a renewal of a policy subsequent to the closing of the loan, a paid receipt of the full amount of the applicable premium, and the amount of insurance coverage.

Chapter 21 Title 25 Paragraph 2119

### Applicable in Florida

Except for Auto Insurance coverage, no notice of cancellation or nonrenewal of a binder is required unless the duration of the binder exceeds 60 days. For auto insurance, the insurer must give 5 days prior notice, unless the binder is replaced by a policy or another binder in the same company.

#### Applicable in Maryland

The insurer has 45 business days, commencing from the effective date of coverage to confirm eligibility for coverage under the insurance policy.

### Applicable in Michigan

The policy may be cancelled at any time at the request of the insured.

#### Applicable in Nevada

Any person who refuses to accept a binder which provides coverage of less than \$1,000,000.00 when proof is required: (A) Shall be fined not more than \$500.00, and (B) is liable to the party presenting the binder as proof of insurance for actual damages sustained therefrom.

#### Applicable in Oklahoma

All policies shall expire at 12:01 a.m. standard time on the expiration date stated in the policy.

#### **Applicable in Oregon**

Binders are effective for no more than ninety (90) days. A binder extension or renewal beyond such 90 days would require the written approval by the Director of the Department of Consumer and Business Services.

#### Applicable in the Virgin Islands

This binder is effective for only ninety (90) days. Within thirty (30) days of receipt of this binder, you should request an insurance policy or certificate (if applicable) from your agent and/or insurance company.

# PART 4 AUDITED FINANCIAL STATEMENTS



Report of Independent Auditors and Consolidated Financial Statements with Supplementary Information

### **Eskaton and Subsidiaries**

December 31, 2023 and 2022



### **Table of Contents**

	Page
Report of Independent Auditors	1
Consolidated Financial Statements	
Consolidated Balance Sheets	5
Consolidated Statements of Operations and Changes in Net Assets	7
Consolidated Statements of Cash Flows	9
Notes to Consolidated Financial Statements	11
Supplementary Information	
Consolidating Schedule – Balance Sheet	42
Consolidating Schedule – Operations and Changes in Net Assets (Deficit)	44
Consolidating Schedule – Cash Flows	46
Eskaton Properties, Inc. Consolidating Schedule – Balance Sheet	47
Eskaton Properties, Inc. Consolidating Schedule – Operations and Changes in Net Assets (Deficit)	49
Eskaton Properties, Inc. Consolidating Schedule – Cash Flows	51
Eskaton Consolidating Schedule – Balance Sheet	52
Eskaton Consolidating Schedule – Operations and Changes in Net Assets (Deficit)	53
Eskaton Consolidating Schedule – Cash Flows	54
Supplementary Information – Social Responsibility (Unaudited)	55



### **Report of Independent Auditors**

The Board of Directors
Eskaton and Subsidiaries

#### **Report on the Audit of the Financial Statements**

#### **Opinion**

We have audited the consolidated financial statements of Eskaton and Subsidiaries, which comprise the consolidated balance sheets as of December 31, 2023 and 2022, and the related consolidated statements of operations and changes in net assets, and cash flows for the years then ended, and the related notes to the consolidated financial statements.

In our opinion, the accompanying consolidated financial statements present fairly, in all material respects, the financial position of Eskaton and Subsidiaries as of December 31, 2023 and 2022, and the results of their operations and their cash flows for the years then ended in accordance with accounting principles generally accepted in the United States of America.

#### **Basis for Opinion**

We conducted our audits in accordance with auditing standards generally accepted in the United States of America (GAAS). Our responsibilities under those standards are further described in the Auditor's Responsibilities for the Audit of the Financial Statements section of our report. We are required to be independent of Eskaton and Subsidiaries and to meet our other ethical responsibilities, in accordance with the relevant ethical requirements relating to our audits. We believe that the audit evidence we have obtained is sufficient and appropriate to provide a basis for our audit opinion.

#### Responsibilities of Management for the Financial Statements

Management is responsible for the preparation and fair presentation of the consolidated financial statements in accordance with accounting principles generally accepted in the United States of America, and for the design, implementation, and maintenance of internal control relevant to the preparation and fair presentation of consolidated financial statements that are free from material misstatement, whether due to fraud or error.

In preparing the consolidated financial statements, management is required to evaluate whether there are conditions or events, considered in the aggregate, that raise substantial doubt about Eskaton and Subsidiaries' ability to continue as a going concern within one year after the date that the consolidated financial statements are issued.

#### Auditor's Responsibilities for the Audit of the Financial Statements

Our objectives are to obtain reasonable assurance about whether the consolidated financial statements as a whole are free from material misstatement, whether due to fraud or error, and to issue an auditor's report that includes our opinion. Reasonable assurance is a high level of assurance but is not absolute assurance and therefore is not a guarantee that an audit conducted in accordance with GAAS will always detect a material misstatement when it exists. The risk of not detecting a material misstatement resulting from fraud is higher than for one resulting from error, as fraud may involve collusion, forgery, intentional omissions, misrepresentations, or the override of internal control. Misstatements are considered material if there is a substantial likelihood that, individually or in the aggregate, they would influence the judgment made by a reasonable user based on the financial statements.

In performing an audit in accordance with GAAS, we:

- Exercise professional judgment and maintain professional skepticism throughout the audit.
- Identify and assess the risks of material misstatement of the consolidated financial statements, whether due to fraud or error, and design and perform audit procedures responsive to those risks.
   Such procedures include examining, on a test basis, evidence regarding the amounts and disclosures in the consolidated financial statements.
- Obtain an understanding of internal control relevant to the audit in order to design audit
  procedures that are appropriate in the circumstances, but not for the purpose of expressing an
  opinion on the effectiveness of Eskaton and Subsidiaries' internal control. Accordingly, no such
  opinion is expressed.
- Evaluate the appropriateness of accounting policies used and the reasonableness of significant
  accounting estimates made by management, as well as evaluate the overall presentation of the
  consolidated financial statements.
- Conclude whether, in our judgment, there are conditions or events, considered in the aggregate, that raise substantial doubt about Eskaton and Subsidiaries' ability to continue as a going concern for a reasonable period of time.

We are required to communicate with those charged with governance regarding, among other matters, the planned scope and timing of the audit, significant audit findings, and certain internal control-related matters that we identified during the audit.

#### Other Matter

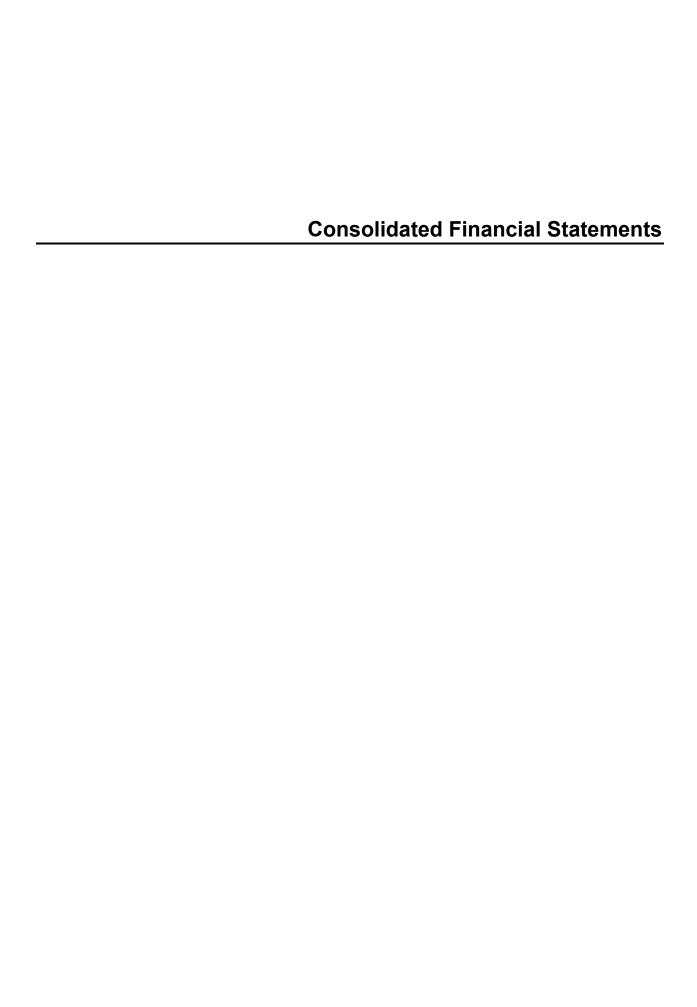
Our audits were conducted for the purpose of forming an opinion on the consolidated financial statements as a whole. The accompanying consolidating schedules on pages 42 to 54 as of and for the year ended December 31, 2023, for Eskaton and Subsidiaries, Eskaton Properties, Inc., and Eskaton, presented as supplementary information, are presented for purposes of additional analysis and are not a required part of the consolidated financial statements. Such information is the responsibility of management and was derived from and relates directly to the underlying accounting and other records used to prepare the consolidated financial statements. The information has been subjected to the auditing procedures applied in the audits of the consolidated financial statements and certain additional procedures, including comparing and reconciling such information directly to the consolidated statements themselves, and other additional procedures in accordance with auditing standards generally accepted in the United States of America. In our opinion, the information is fairly stated in all material respects in relation to the consolidated financial statements taken as a whole.

The supplementary information – social responsibility on page 55 for the years ended December 31, 2023 and 2022, is presented for the purposes of additional analysis and is not a required part of the consolidated financial statements. Such information has not been subjected to the auditing procedures applied in the audits of the consolidated financial statements, and accordingly, we do not express an opinion or provide any assurance on it.

San Francisco, California

Moss Adams IIP

April 19, 2024



### Eskaton and Subsidiaries Consolidated Balance Sheets December 31, 2023 and 2022 (In Thousands)

	 2023		2022
ASSETS			
CURRENT ASSETS Cash and cash equivalents Assets limited as to use, required for current liabilities Investments Accounts receivable, net Other receivables Inventories Deposits and prepaid expenses	\$ 16,700 790 57,029 6,588 5,675 247 1,408	\$	14,497 739 52,193 10,387 3,470 798 1,249
Total current assets	 88,437		83,333
ASSETS LIMITED AS TO USE, net of amount required for current liabilities INVESTMENTS PROPERTY AND EQUIPMENT, net NONCURRENT ASSETS OF DISCONTINUED OPERATIONS OTHER ASSETS Due from liability insurer Associate member/resident/patient deposits Funded pension obligation Other	13,200 4,015 102,385 - 7,088 1,068 1,435 11,054		13,215 3,116 104,837 7,742 3,214 1,639 - 10,540
Total other assets	 20,645		15,393
Total assets	\$ 228,682	\$	227,636

# **Eskaton and Subsidiaries Consolidated Balance Sheets (Continued)**

### December 31, 2023 and 2022 (In Thousands)

		2023	2022
LIABILITIES AND NET ASSETS	S		
CURRENT LIABILITIES			
Current maturities of long-term debt Current portion of deferred revenue from unamortized	\$	9,568	\$ 9,872
CCRC entrance fees		1,347	1,355
Deposits on unoccupied units		536	730
Accounts payable Accrued liabilities:		3,097	6,968
Payroll and payroll taxes		2,584	2,669
Vacation		2,382	3,489
Current portion of self-insured workers' compensation		1,429	1,516
Self-insured employee health plan Interest		2,530 542	2,823 562
Other		8,702	 7,012
Total current liabilities		32,717	36,996
OTHER LIABILITIES			
Self-insured workers' compensation, net of current portion		6,825	7,511
Interest rate swap agreements		1,163	1,255
Unfunded pension obligation		1,268	1,316
Professional liability		1,908	1,712
Associate member/resident/patient deposits		1,081	1,634
Other		7	 87
		12,252	13,515
LONG-TERM DEBT, net of current maturities		94,012	102,819
REFUNDABLE CCRC ENTRANCE FEES		363	160
DEFERRED REVENUE FROM UNAMORTIZED CCRC ENTRANCE FEES, net of current portion		7,382	 7,334
Total liabilities		146,726	160,824
NET ASSETS			
Without donor restrictions		76,098	60,647
With donor restrictions		5,858	6,165
Total net assets		81,956	 66,812
Total liabilities and net assets	\$	228,682	\$ 227,636

### **Eskaton and Subsidiaries**

### Consolidated Statements of Operations and Changes in Net Assets Years Ended December 31, 2023 and 2022 (In Thousands)

	2023	2022
NET ASSETS WITHOUT DONOR RESTRICTIONS	 	
Revenues, gains, and other support:		
Resident service revenue, including amortization of CCRC		
membership fees of \$1,696 in 2023, and \$2,117 in 2022	\$ 103,003	\$ 93,824
Home based services	737	820
Government grant revenue	-	10
Other, net	 23,908	 16,636
Total revenues, gains, and other support	 127,648	111,290
Expenses:		
Salaries and wages	61,871	54,812
Employee benefits	14,024	8,638
Professional fees	7,248	6,556
Supplies	5,579	5,152
Purchased services	13,640	9,276
Ancillary costs	2,123	1,043
Utilities	5,474	5,241
Insurance and other	5,578	5,943
Depreciation	8,795	9,664
Interest and amortization	5,165	4,867
Total operating expenses	 129,497	 111,192
(Loss) income from operations	 (1,849)	98
Nonoperating revenue (expenses):		
Investment income (loss)	7,808	(14,410)
Interest rate swap activities	75	2,040
Loss on early repayment of debt	_	(138)
Other components of net periodic pension (cost) benefit	(192)	(971)
Gain on disposal of property and equipment	` 28 <sup>´</sup>	-
Other	272	231
Total nonoperating revenue (expenses), net	7,991	(13,248)
Excess (deficiency) of revenues, gains, and other		
support over expenses	\$ 6,142	\$ (13,150)

### **Eskaton and Subsidiaries**

# Consolidated Statements of Operations and Changes in Net Assets (Continued) Years Ended December 31, 2023 and 2022 (In Thousands)

	2023	2022
NET ASSETS WITHOUT DONOR RESTRICTIONS  Excess (deficiency) of revenues, gains, and other support over expenses (page 7)  Pension-related changes other than net periodic pension cost Reclassification to net assets with donor restrictions	\$ 6,142 732	\$ (13,150) (1,751) (201)
Change in net assets without donor restrictions before discontinued operations	6,874	(15,102)
Income (loss) from discontinued operations	8,577	(15,089)
Change in net assets without donor restrictions	15,451	(30,191)
NET ASSETS WITHOUT DONOR RESTRICTIONS, beginning of year	60,647	90,838
NET ASSETS WITHOUT DONOR RESTRICTIONS, end of year	\$ 76,098	\$ 60,647
NET ASSETS WITH DONOR RESTRICTIONS Contributions Change in assets held in trust by others Investment income (loss) Reclassification from net assets without donor restrictions Net assets released from restriction used for operations	\$ 94 61 226 - (688)	\$ 128 - (315) 201 (263)
Change in net assets with donor restrictions	(307)	(249)
NET ASSETS WITH DONOR RESTRICTIONS, beginning of year	6,165	 6,414
NET ASSETS WITH DONOR RESTRICTIONS, end of year	\$ 5,858	\$ 6,165
CHANGE IN NET ASSETS NET ASSETS, beginning of year	\$ 15,144 66,812	\$ (30,440) 97,252
NET ASSETS, end of year	\$ 81,956	\$ 66,812

### Eskaton and Subsidiaries Consolidated Statements of Cash Flows Years Ended December 31, 2023 and 2022 (In Thousands)

	2023		 2022	
CASH FLOWS FROM OPERATING ACTIVITIES				
Change in net assets	\$	15,144	\$ (30,440)	
Adjustments to reconcile change in net assets to net cash				
used in operating activities:				
Depreciation		9,410	10,484	
Amortization of deferred financing costs and premium		(14)	(5)	
Amortization of CCRC entrance fees		(1,696)	(2,117)	
Net realized and unrealized (gains) losses on assets				
limited as to use		(376)	647	
Net realized and unrealized (gains) losses on investments		(6,413)	15,325	
Pension related changes other than net periodic pension cost		(732)	1,751	
Change in fair value of interest rate swap agreements		(92)	(2,401)	
CCRC resales of nonrefundable contracts		1,070	777	
CCRC sales of nonrefundable contracts		660	2,911	
CCRC sales of refundable contracts		542	-	
Gain on disposal of property and equipment		(26,113)	-	
Loss on early repayment of debt		-	259	
Changes in operating assets and liabilities:				
Change in receivables		1,594	(2,226)	
Change in inventories		551	(42)	
Change in deposits and prepaid expenses		(159)	180	
Change in other assets		(3,817)	973	
Change in accounts payable		(3,868)	3,625	
Change in accrued liabilities		(605)	4,378	
Change in unfunded pension obligation		(751)	2,060	
Change in other liabilities		(440)	 (6,275)	
Net cash used in operating activities		(16,105)	(136)	
CASH FLOWS FROM INVESTING ACTIVITIES				
Purchases of assets limited as to use		(6,450)	(6,308)	
Proceeds from sales of assets limited as to use		6,846	6,296	
Purchases of investments		(7,514)	(23,691)	
Proceeds from sales of investments		8,192	34,464	
Expenditures for property and equipment		(7,285)	(6,771)	
Proceeds from sale of property and equipment		34,261	 3	
Net cash provided by investing activities		28,050	 3,993	

### Eskaton and Subsidiaries

# Consolidated Statements of Cash Flows (Continued) Years Ended December 31, 2023 and 2022

### (In Thousands)

	2023		2022	
CASH FLOWS FROM FINANCING ACTIVITIES CCRC contracts refunded Change in deposits on unoccupied units Proceeds from issuance of long-term debt Principal payments on long-term debt Payment of debt issuance costs	\$	(314) (194) - (9,178)	\$	(147) (66) 24,108 (28,996) (616)
Net cash used in financing activities		(9,686)		(5,717)
NET INCREASE (DECREASE) IN CASH, CASH EQUIVALENTS, AND RESTRICTED CASH		2,259		(1,860)
CASH, CASH EQUIVALENTS, AND RESTRICTED CASH, beginning of year		16,334		18,194
CASH, CASH EQUIVALENTS, AND RESTRICTED CASH, end of year	\$	18,593	\$	16,334
SUPPLEMENTAL DISCLOSURE Cash paid for interest	\$	5,336	\$	4,948

#### Note 1 - Organization and Principles of Consolidation

The accompanying consolidated financial statements of Eskaton and Subsidiaries (the Organization or Eskaton) include the following:

**Eskaton** – Eskaton is a not-for-profit 501(c)(3) California corporation, which was formed in 1968. Eskaton's primary mission is to enhance the quality of life of seniors through innovative health, housing, and social services. Eskaton is the sole corporate member of Eskaton Properties, Inc. (EPI), Eskaton Village-Grass Valley (EVGV), Eskaton Village-Roseville (EVR), Eskaton Village-Placerville (EVP), Eskaton Lodge Granite Bay (ELGB), Eskaton FountainWood Lodge (EFWL), the Reutlinger Community (TRC), and Eskaton Foundation, and the sole stockholder of Livable Design (LD) and California Healthcare Consultants (CHC). Eskaton also operates nonmedical homecare services and various community service programs.

**EPI** – EPI is a not-for-profit 501(c)(3) California corporation that operates skilled nursing care centers and retirement housing communities, home health services, a continuing care retirement community (CCRC), and a business services group which provides financial and managerial support to all Eskaton operations. EPI also manages and provides support services to retirement housing communities owned by third parties and affordable housing communities that operate as single purpose not-for-profit 501(c)(3) California corporations.

**EVGV** – EVGV is a not-for-profit 501(c)(3) California corporation that operates a 137-apartment assisted living community in Grass Valley, California.

**EVR** – EVR is a not-for-profit 501(c)(3) California corporation that operates a 96-apartment assisted living community in Roseville, California.

**EVP** – EVP is a not-for-profit 501(c)(3) California corporation that operates a 64-apartment assisted living community in Placerville, California.

**ELGB** – ELGB is a not-for-profit 501(c)(3) California corporation that operates a 100-apartment assisted living community in Granite Bay, California.

**EFWL** – EFWL is a not-for-profit 501(c)(3) California corporation that operated a 91-apartment assisted living community in Orangevale, California. The property was sold in 2021.

**TRC** – TRC is a not-for-profit 501(c)(3) California corporation that operates a 60-bed skilled nursing and 116-apartment assisted living community as a CCRC in Danville, California.

**Eskaton Foundation** – Eskaton Foundation is a not-for-profit 501(c)(3) California corporation whose purpose is to raise funds for the benefit of Eskaton programs.

**LD** – LD, a C corporation, is a taxable subsidiary of Eskaton, and owns a home in Roseville, California that is rented to the general public.

**CHC** – CHC, a C corporation, is a taxable subsidiary of Eskaton that leases employees to communities owned by third parties and managed by EPI.

All material intercompany accounts and transactions have been eliminated in consolidation.

EPI, EVGV, and EVR are members of the Eskaton Properties Incorporated Obligated Group (the Obligated Group) according to a Master Indenture of Trust dated July 1, 1999, and various Supplemental Master Indentures dated subsequent to July 1, 1999 (together, the Master Indenture).

On March 19, 2019, Eskaton invested \$3 million in a Program of All-inclusive Care for the Elderly (PACE) partnership with InnovAge and Adventist Health. PACE is an alternative to nursing homes, designed to keep seniors living in their own homes and communities for as long as safely possible. Participants are primarily dually eligible for both Medicare and Medicaid. Eskaton's investment represents a minority interest in the PACE partnership, which is accounted for at cost minus impairment, if any.

On February 20, 2020, Eskaton executed a letter of intent to sell the real property owned by Eskaton FountainWood Lodge, including the 91-bed licensed assisted living and memory care facility, at an agreed-upon sales price of \$7.8 million. The completion of the sale occurred on January 12, 2021. The \$7.8 million sale price was reduced by a seller credit of \$0.8 million and consisted of cash consideration of \$3.1 million and a \$3.9 million promissory note originally scheduled to mature in January 2024; during 2023, a one-year extension was granted to the buyer thereby extending the note maturity to January 2025. Prior to the sale, Eskaton FountainWood Lodge had a loan with Five Star Bank that was scheduled to mature in March 2023. The balance on the loan was paid in full with proceeds from the sale in January 2021.

On September 29, 2023, the real property owned and operated by EPI as three standalone skilled nursing care centers was sold for \$35.6 million, with net cash proceeds of \$34.2 million and a resulting gain on the sale of \$26.1 million, which is recorded within income (loss) from discontinued operations within the accompanying consolidated statements of operations and changes in net assets. Net proceeds of \$3.8 million were used to pay a portion of the long-term debt attributed to the three standalone skilled nursing care centers. Under the terms of the Management and Operations Transfer Agreement executed by both parties, the buyer will operate the three facilities under EPI's existing licenses until licensure can be obtained by the buyer.

On December 15, 2023, EPI ceased operations of its medical homecare service provider, Eskaton Home Healthcare.

On December 27, 2023, EPI ceased operations of Eskaton Lodge Cameron Park.

#### Note 2 - Summary of Significant Accounting Policies

**Cash and cash equivalents** – Cash and cash equivalents include cash in banks and short-term money market accounts. The carrying amounts at face value approximate fair value because of the short maturity of these instruments.

The following table provides a reconciliation of cash, cash equivalents, and restricted cash balances reported within the consolidated balance sheets that sum to the total of the same such amounts shown in the consolidated statements of cash flows as of December 31:

	 2023	2022		
Cash and cash equivalents Restricted cash included in assets limited as to use	\$ 16,700 1,893	\$	14,497 1,837	
Total cash, cash equivalents, and restricted cash balances	\$ 18,593	\$	16,334	

Amounts included in restricted cash represent funds required to be set aside by lenders. Such deposits include mortgage insurance premiums, property taxes, and property insurance escrow accounts, as well as other balances required to be held for restrictive covenants, including the requirement to maintain certain deposits with the lender. Certain lenders also hold reserve accounts for capital replacement reserves and residual receipts. All such escrow accounts, reserve accounts, and other amounts reflected as restricted cash are included in assets limited as to use.

**Investments** – Investments in equity securities with readily determinable fair values, and all investments in debt securities, are reported at fair value. Management has elected to carry alternative investments under the fair value option. Investment income or loss (including realized and unrealized gains and losses on investments, interest, and dividends) is included in the excess (deficiency) of revenues, gains, and other support over expenses.

**Assets limited as to use** – Assets limited as to use include assets held by trustees or lenders under bond indenture and HUD regulatory agreements, and assets restricted by donors for financial assistance to residents of Eskaton communities. Assets limited as to use are reported at fair value. Amounts required to satisfy obligations classified as current liabilities are reported in current assets in the consolidated balance sheets.

**Property and equipment** – Property and equipment are stated at cost. The cost of property and equipment purchased in excess of \$2,000 is capitalized. Interest capitalized (net of investment income from bond proceeds) in connection with the construction of plant and equipment is recorded as part of the cost of the constructed asset to which it relates and is amortized over the asset's useful life. Depreciation is computed using the straight-line method based on estimated useful lives of property and equipment as follows:

Land improvements	10–20 years
Buildings and improvements	7–40 years
Equipment	3–20 years

Gifts of long-lived assets such as land, buildings, or equipment are reported as support without donor restrictions and are excluded from the excess (deficiency) of revenues, gains, and other support over expenses unless explicit donor stipulations specify how the donated assets must be used. Gifts of long-lived assets with explicit restrictions that specify how the assets are to be used and gifts of cash or other assets that must be used to acquire long-lived assets are reported as support with donor restrictions. Expirations of donor restrictions are reported as net assets released from restriction when the donated or acquired long-lived assets are placed in service, absent explicit donor stipulations about how long those long-lived assets must be maintained.

Impairment of long-lived assets and long-lived assets to be disposed of – Long-lived assets and certain identifiable intangibles are reviewed for impairment whenever events or changes in circumstances indicate that the carrying amount of an asset may not be recoverable. Recoverability of assets to be held and used is measured by a comparison of the carrying amount of an asset to future net cash flows expected to be generated by the asset. If such assets are considered to be impaired, the impairment to be recognized is measured by the amount by which the carrying amount of the assets exceeds the fair value of the assets. Assets to be disposed of are reported at the lower of the carrying amount or fair value less costs to sell.

Assets available for sale and discontinued operations – An asset purchase agreement was executed on March 24, 2023, for the real property owned and operated by EPI as three standalone skilled nursing care centers. The sale closed on September 28, 2023, for a purchase price of \$35.6 million. As a result, the 2022 consolidated balance sheet has been revised to reflect the net property and equipment of the three standalone skilled nursing care centers as noncurrent assets of discontinued operations, reflecting the held-for-sale status of the assets as of December 31, 2022. Likewise, the 2022 consolidated statement of operations and changes in net assets has been revised to reflect the revenues and expenses of the three standalone skilled nursing care centers, as well as the revenues and expenses of EPI's medical homecare services provider, as income (loss) from discontinued operations. Additional information related to Eskaton's discontinued operations is disclosed in Note 17.

**Self-insured employee health and workers' compensation** – The provisions for estimated self-insured employee health and workers' compensation include estimates of the ultimate costs for both reported claims and claims incurred but not reported.

**Derivative instruments** – Eskaton has entered into a swap agreement to manage interest rate risk on its 2006 Bonds; this orphaned swap agreement was transferred to the 2022 Bonds upon refinancing. Swaps are contracts to exchange, for a period of time, the investment performance of one underlying instrument for the investment performance of another instrument without exchanging the instruments themselves. Eskaton entered into this agreement to mitigate cash flow and fair value risks related to changes in interest rates.

Eskaton records in its consolidated balance sheets the estimated fair value of swaps at the consolidated balance sheet date. Because the derivative has not been designated as a hedge for accounting purposes, changes in the fair value of the swap are included in nonoperating revenue (expenses) in the consolidated statements of operations and changes in net assets.

**Deferred financing costs** – Deferred financing costs are amortized over the period the obligation is expected to be outstanding or the life of bank direct placement agreements associated with variable rate demand bonds, whichever is shorter. Amortization is calculated using the straight-line method, which approximates the effective interest method. Deferred financing costs are included as a direct reduction of long-term debt. Amortization of deferred financing costs is included as a component of interest and amortization expense in the accompanying consolidated statements of operations and changes in net assets.

Net asset classifications – Net assets and changes therein are classified and reported as follows:

*Without donor restrictions* – Net assets available for use in general operations and not subject to donor restrictions.

With donor restrictions – Net assets subject to donor-imposed restrictions. Some donor-imposed restrictions are temporary in nature, such as those that will be met by the passage of time or other events specified by the donor. Other donor-imposed restrictions are perpetual in nature, where the donor stipulates that resources be maintained in perpetuity. Donor-imposed restrictions are released when a restriction expires; that is, when the stipulated time has elapsed, when the stated purpose for which the resource was restricted has been fulfilled, or both. Contributions for which restrictions are satisfied in the same period as received are recorded as contributions revenue without donor restrictions.

Endowments – Endowments are contributions whose use by Eskaton has been restricted by donors to be maintained by Eskaton in perpetuity. The Board of Directors has interpreted California's enacted Uniform Prudent Management of Institutional Funds Act ("UPMIFA") as requiring the preservation of the fair value of the original gift as of the gift date of endowments, absent explicit donor stipulations to the contrary. As a result of this interpretation, Eskaton classifies as net assets with donor restrictions (a) the original value of gifts donated, (b) the original value of subsequent gifts, and (c) accumulations to the endowment fund made in accordance with the direction of the applicable donor gift instrument at the time the accumulation is added to the fund. Generally, the donors of these assets permit Eskaton to use all or part of the investment return on these assets and to appropriate for distribution each year 5 percent of its endowment fund's prior year average fair value. Unrealized gains and investment income allocated to the endowment fund are classified as net assets with donor restrictions, as supported by the associated agreements, until those amounts are appropriated for expenditure by Eskaton in a manner consistent with the standard of prudence prescribed by UPMIFA. In the absence of donor stipulations or law to the contrary, losses on the investments of a donor-restricted endowment fund shall reduce net assets with donor restrictions to the extent that donor-imposed restrictions on net appreciation of the fund have not been met before a loss occurs. Any remaining loss shall reduce net assets without donor restrictions.

Resident service revenue – Eskaton provides senior living services to residents for a stated monthly fee. Eskaton recognizes revenue for housing services under independent living, assisted living, and memory care residency agreements in accordance with the provisions of Accounting Standards Codification (ASC) 606, Revenue from Contracts with Customers (ASC 606). Eskaton has determined that the senior living services included under the daily or monthly fee have the same timing and pattern of transfer and are a series of distinct services that are considered one performance obligation which is satisfied over time. In conjunction with its resident services, Eskaton sells CCRC memberships. Revenue associated with these memberships is recognized over the estimated remaining life of the resident.

The following represents resident service revenue disaggregated by service line for the years ended December 31, as this best depicts how the nature, amount, timing, and uncertainty of revenue and cash flows are affected by economic factors:

				Year E	Year Ended December 31, 2023					
	A	ssisted Living	Memory Care		Independent Living		CCRC			Total
Resident service revenue	\$	28,384	\$	8,830	\$	10,499	\$	55,290	\$	103,003
		Year Ended December 31					1, 202	22		
	A	ssisted Living		emory Care		ependent Living		CCRC		Total
Resident service revenue	\$	26,391	\$	7,986	\$	9,295	\$	50,152	\$	93,824

Included in residential service revenue are net patient service revenues for the skilled nursing services performed at Eskaton's CCRC campuses. These skilled nursing services are performed in exchange for a contractual agreed-upon amount or rate. The transaction price for these services is based on standard charges for goods and services provided, reduced by contractual adjustments provided to third parties, or explicit price concessions. Eskaton determines its estimates for contractual adjustments based on contractual agreements and historical experience. Routine services are treated as a single performance obligation satisfied over time as services are rendered. As such, patient care services represent a bundle of services that are not capable of being distinct. Additionally, there may be ancillary services that are not included in the daily rates for routine services. Ancillary services are treated as separate performance obligations satisfied at a point in time, if and when those services are rendered. Revenue is recognized in the month in which the performance obligations are satisfied. Performance obligations satisfied over time for net patient service revenue are recognized based on actual charges incurred. This method provides a faithful depiction of the transfer of services over the term of the performance obligation based on the inputs needed to satisfy the obligation. Refer to Note 3 for information on third-party payor relationships.

**Home based services revenue** – Eskaton recognizes revenue for nonmedical homecare services in the period the services are performed at contractual hourly rates.

Other revenue – Other revenue is derived from management agreements and other ancillary revenues. Eskaton manages certain communities under contracts that provide periodic management fee payments to the Organization. Management fees are generally determined by an agreed-upon percentage of gross revenues (as defined in the management agreement). Certain management contracts also provide for an annual incentive fee to be paid to Eskaton upon achievement of certain metrics identified in the contract. There were no incentive fee amounts recorded for the years ending December 31, 2023 or 2022. Eskaton recognizes revenue for community management services in accordance with the provisions of ASC 606. Although there are various management and operational activities performed by Eskaton under the contracts, the Organization has determined that all community operations management activities are a single performance obligation, which is satisfied over time as the services are rendered. Management fees received from third parties was \$3.4 million and \$3.2 million for the years ended December 31, 2023 and 2022, respectively.

**Donated services and materials** – A number of volunteers donate significant amounts of time to advance Eskaton's program objectives. No amounts are reported in the accompanying consolidated financial statements for donated services since no objective basis is available to measure the value of such services.

Eskaton records the donation of materials when an objective basis is available to measure the value of those donations and when the materials would be purchased if they were not donated. These amounts are recorded as contribution revenues and as expenses.

Excess (deficiency) of revenues, gains, and other support over expenses – The accompanying consolidated statements of operations and changes in net assets include excess (deficiency) of revenues, gains, and other support over expenses. Changes in net assets without donor restrictions, which are excluded from the excess (deficiency) of revenues, gains, and other support over expenses, include pension-related changes other than net periodic pension cost.

**Advertising** – Advertising costs are expensed as incurred and included in purchased services expense in the accompanying consolidated statements of operations and changes in net assets. Advertising expense was \$0.7 million and \$1.2 million for the years ended December 31, 2023 and 2022, respectively.

**Income taxes** – Eskaton, EPI, EVGV, EVR, EVP, ELGB, EFWL, TRC, and Eskaton Foundation are exempt from income taxes under Section 501(a) of the Internal Revenue Code as organizations described in Section 501(c)(3) and applicable state regulations, except for federal and state tax on income resulting from unrelated business income. LD and CHC are taxable entities; however, income taxes for these entities are not significant to the consolidated financial statements.

ASC 740, *Income Taxes*, prescribes a recognition threshold and measurement attribute for financial statement disclosure of tax positions taken or expected to be taken on a tax return. Recognition of a tax position is determined when it is more likely than not that a tax position will be sustained on examination by the taxing authorities, including resolution of any related appeals or litigation processes. A tax position that meets the more likely than not recognition threshold is measured at the largest amount of benefit that is greater than 50% likely of being realized upon ultimate settlement with a taxing authority. Eskaton recognizes interest and penalties related to income tax matters in operating expenses. As of December 31, 2023 and 2022, there were no such uncertain tax positions.

Use of management's estimates – The preparation of consolidated financial statements in conformity with accounting principles generally accepted in the United States of America (U.S. GAAP) requires management to make estimates and assumptions that affect the reported amounts of assets and liabilities and disclosure of contingent assets and liabilities at the date of the consolidated financial statements, and the reported amounts of revenues and expenses during the reporting period. Actual results could differ from those estimates. Accounting estimates include fair value measurements of investments, accounts receivable allowances, useful lives of fixed assets, deferred revenue from unamortized CCRC membership fees, self-insured workers' compensation, self-insured employee health costs, interest rate swap liability, funded and unfunded pension obligation, and professional liability.

**Fair value measurements** – ASC 820, *Fair Value Measurements* (ASC 820) prescribes fair value measurements and disclosures for financial and nonfinancial assets and liabilities that are recognized or disclosed at fair value in the consolidated financial statements. ASC 820 defines fair value as the price that would be received to sell an asset or paid to transfer a liability in an orderly transaction between market participants at the measurement date. ASC 820 also establishes a framework for measuring fair value and expands disclosures about fair value measurements.

The carrying amounts reported in the consolidated balance sheets for cash and cash equivalents, accounts receivable, other receivables, deposits and prepaid expenses, other assets, and accrued liabilities approximate fair value. The fair values of assets limited as to use, and investments are disclosed in Note 4. The fair values of derivative instruments are disclosed in Note 5.

**Reclassifications** – Certain prior year amounts were reclassified to conform to the current year presentation.

Recent accounting pronouncements – In June 2016, the Financial Accounting Standards Board (FASB) issued Accounting Standards Update (ASU) 2016-13, *Financial Instruments—Credit Losses (Topic 326): Measurement of Credit Losses on Financial Instruments*, which changed how entities will measure credit losses for most financial assets and certain other instruments. The most significant change in this standard is a shift from the incurred loss model to the expected loss model. Under ASC 326, *Financial Instrument—Credit Losses*, disclosures are required to provide users of the consolidated financial statements with useful information in analyzing an entity's exposure to credit risk and the measurement of credit losses. Financial assets held by Eskaton that are subject to the guidance in ASC 326 were accounts receivable, net and other receivables.

Eskaton adopted the standard effective January 1, 2023. The impact of the adoption was not significant to the consolidated financial statements and resulted in enhanced disclosures only.

### Note 3 - Third-Party Payors

Related to the skilled nursing services provided at its CCRC campuses, Eskaton has agreements with third-party payors that provide for payments to Eskaton at amounts different from its established rates. A summary of the payment arrangements with major third-party payors follows:

**Medicare** – Skilled nursing services provided to Medicare program beneficiaries are reimbursed under the Prospective Payment System ("PPS"). Eskaton is reimbursed under the PPS system for skilled nursing services on a per diem rate depending on each patient category, which is determined by the Patient Driven Payment Model.

**Medi-Cal** – Skilled nursing services rendered to Medi-Cal program beneficiaries are reimbursed under prospectively determined per diem or per visit rates. As part of the California Advancing & Innovating Medi-Cal (CalAIM) initiative, the Medi-Cal program transitioned to a Medi-Cal Managed Care model beginning in January 2023, with benefits administered by a defined network of participating managed care plans.

**Other** – Eskaton has entered into payment agreements with certain commercial insurance carriers, health maintenance organizations, and preferred provider organizations. The basis for payment to Eskaton under these agreements includes prospectively determined daily rates and discounts from established charges.

### Note 4 – Assets Limited as to Use and Investments

**Assets limited as to use** – The composition of assets limited as to use, stated at fair value, as of December 31 is set forth in the following table (in thousands):

	2023	2022		
Required under bond indenture and HUD regulatory agreements for escrow, principal, interest, reserves, and insurance, held by trustee:				
Cash and short-term investments U.S. Treasury notes, government securities,	\$ 1,823	\$	1,761	
and other corporate debt securities	8,402		8,112	
	10,225		9,873	
Resident assistance and program funds with donor restrictions:	70		70	
Cash and short-term investments Equity securities	70 1,161		76 1,656	
Mutual funds	 2,534		2,349	
	3,765		4,081	
	13,990		13,954	
Less: current portion	 790		739	
	\$ 13,200	\$	13,215	

Investments – Investments, at fair value as of December 31 include the following (in thousands):

		2023	2022		
Corporate reserves for capital replacement, liquidity, and growth:  Cash and short-term investments  U.S. Treasury notes, government securities,	\$	4,711	\$	1,020	
and other corporate debt securities		3,148		-	
Equity securities		9,488		12,978	
Mutual funds		39,682		38,195	
		57,029		52,193	
Corporate reserves for resident assistance and charitable gift annuities	s:				
Cash and short-term investments U.S. Treasury notes, government securities,		355		196	
and other corporate debt securities		87		134	
Equity securities		279		247	
Mutual funds		3,294		2,539	
		4,015		3,116	
		61,044		55,309	
Less: current portion		57,029		52,193	
	\$	4,015	\$	3,116	

ASC 820 establishes a fair value hierarchy that prioritizes the inputs to valuation techniques used to measure fair value. The hierarchy gives the highest priority to unadjusted quoted prices in active markets for identical assets or liabilities (Level 1) and the lowest priority to measurements involving significant unobservable inputs (Level 3). The three levels of the fair value hierarchy are as follows:

**Level 1** – Inputs are quoted prices (unadjusted) in active markets for identical assets or liabilities that Eskaton has the ability to access at the measurement date.

**Level 2** – Inputs are other than quoted prices included within Level 1 that are observable for the asset or liability, either directly or indirectly.

**Level 3** – Inputs are unobservable inputs for the asset or liability.

The level in the fair value hierarchy within which a fair value measurement falls is based on the lowest level input that is significant to the fair value measurement, in its entirety.

The fair values of the financial instruments as of December 31, 2023 and 2022 represent management's best estimates of the amounts that would be received to sell those assets or that would be paid to transfer those liabilities in an orderly transaction between market participants at that date. Those fair value measurements maximize the use of observable inputs. However, in situations where there is little, if any, market activity for the asset or liability at the measurement date, the fair value measurement reflects management's own judgments about the assumptions that market participants would use in pricing the asset or liability. Those judgments are developed by management based on the best information available in the circumstances.

The following methods and assumptions were used to estimate the fair value of each class of financial instruments:

**Cash and cash equivalents** – The carrying amounts at face value approximate fair value because of the short maturity of these instruments.

**Marketable investment securities** – Money market funds, common stock, mutual funds, U.S. government securities, U.S. government bonds, and corporate bonds are measured using quoted market prices at the reporting date multiplied by the quantity held.

Investments by level as of December 31 are as follows (in thousands):

			Fair Value Measurements at Reporting Date Us						
			Quo	ted Prices					
			in Active Markets		Significant Other		Significant		
	December 31, 2023		for Identical		Observable		Unobservable		
			Asse	ts (Level 1)	Inputs (Level 2)		Inputs (Level 3)		
Investments (including assets									
limited as to use):									
Cash and cash equivalents	\$	6,433	\$	6,433	\$	-	\$	-	
Money market funds		526		526		-		-	
Common stocks		10,927		10,927		-		-	
Mutual funds		45,511		45,511		-		-	
U.S. Government securities		4,532		4,532		-		-	
U.S. Government bonds		7,105		7,105					
Total investments, at fair value	\$	75,034	\$	75,034	\$		\$		

			Fair Value Measurements at Reporting Date Using Quoted Prices						
	December 31, 2022		in Act	ive Markets Identical ts (Level 1)	Obse	ant Other rvable (Level 2)	Significant Unobservable Inputs (Level 3		
Investments (including assets limited as to use):									
Cash and cash equivalents	\$	2,575	\$	2,575	\$	-	\$	_	
Money market funds	·	478		478	·	-	·	-	
Common stocks		14,881		14,881		-		_	
Mutual funds		43,083		43,083		-		-	
U.S. Government securities		1,514		1,514		-		-	
U.S. Government bonds		5,110		5,110		-		-	
Corporate bonds		1,622		1,622					
Total investments, at fair value	\$	69,263	\$	69,263	\$		\$		

Eskaton management meets at least quarterly with its investment advisor to review the strategy and the ongoing performance of all investments, including analyzing changes in fair value measurements from period to period.

Investment income, expenses, and gains (losses) for assets limited as to use, cash equivalents, and investments are comprised of the following for the years ended December 31 (in thousands):

	Year Ended December 31, 2023							
		bligated Group	None	obligated	Total			
Investment income:				<u> </u>				
Interest and dividend income Realized (losses) gains on sales of securities		1,364 (954)	\$	211 49	\$	1,575 (905)		
Unrealized gains on trading securities		6,766		928		7,694		
		7,176		1,188		8,364		
Less: investment expenses		313		17		330		
'								
Total investment income		6,863		1,171		8,034		
Less: investment income with donor restrictions				226		226		
Investment income without donor restrictions	\$	6,863	\$	945	\$	7,808		

Year Ended December 31, 2022								
In contract the contract to th		bligated Group	Nor	obligated	Total			
Investment loss: Interest and dividend income Realized gains on sales of securities Unrealized losses on trading securities	\$	1,373 373 (13,406)	\$	242 1,866 (4,805)	\$	1,615 2,239 (18,211)		
		(11,660)		(2,697)		(14,357)		
Less: investment expenses		342		26		368		
Total investment loss		(12,002)		(2,723)		(14,725)		
Less: investment loss with donor restrictions				(315)		(315)		
Investment loss without donor restrictions	\$	(12,002)	\$	(2,408)	\$	(14,410)		

#### Note 5 - Derivative Instruments and Hedging Activities

Eskaton has an interest rate swap derivative instrument ("swap") to manage its exposure on its debt instruments. By using derivative instruments, Eskaton exposes itself to credit risk and termination risk.

Credit risk exists because Eskaton is dependent upon the interest rate swap counterparty to meet its obligations under the agreement. This risk is measured by the cost associated with replacing the agreement, not by the notional amount of the agreement. At inception, the swap's replacement cost, or fair market value, is close to zero. If interest rates change such that the fair market value of the swap is positive, Eskaton's exposure to the swap counterparty increases as the cost of replacing the agreement increases. If the fair market value decreases, Eskaton's exposure to the swap counterparty decreases. Eskaton minimizes the credit risk in derivative instruments by entering into transactions with high-quality counterparties whose credit rating is higher than A2/A.

Termination risk is the risk that a swap will be terminated by the swap counterparty before maturity and Eskaton, due to adverse market conditions, will be forced to make a cash termination payment to the counterparty. The termination risk associated with swaps is managed by establishing and monitoring parameters that limit the market value sensitivity Eskaton is willing to accept. Termination risk is also mitigated by allowing only Eskaton to have voluntary termination rights and allowing the swap counterparty to terminate only under specific ratings downgrade triggers of Eskaton.

The estimated fair values of derivative instruments have been determined using Level 2 inputs including available market information and valuation methodologies. As of December 31, 2023 and 2022, the fair values of these derivatives were recorded in the consolidated balance sheets at net liabilities of \$1.2 million and \$1.3 million, respectively. The credit risk assumption, as required under ASC 820, reduced Eskaton's interest rate swap liability by \$0.1 million in both 2023 and 2022.

Interest rate swap agreement for variable-rate debt — Eskaton has issued variable-rate debt to refinance various debt issuances and finance capital improvements. The variable-rate debt obligations expose Eskaton to variability in interest payments due to changes in interest rates. Management believes it is prudent to limit the variability of a portion of its interest payments. To meet this objective, management entered into a swap agreement to manage fluctuations in cash flows resulting from interest rate risk. This swap effectively changed the variable-rate cash flow exposure on the Series 2006 Bonds to approximate fixed-rate cash flows. Upon refinance of the Series 2006 Bonds during 2022, the orphaned swap limits variable-rate cash flow exposure on approximately 60% of the Series 2022 Bond issuance by emulating fixed-rate cash flows on that portion of the debt. Under the terms of the swap, Eskaton makes fixed interest rate payments and receives variable interest rate payments, thereby creating the equivalent of fixed-rate debt. As of December 31, 2023 and 2022, Eskaton was party to a swap agreement with an aggregate notional principal amount of \$15.0 million and \$15.6 million, respectively.

**Interest rate swap activities** – Interest rate swap activities included in nonoperating revenue (expenses) for the years ended December 31 consist of the following (in thousands):

	2023		 2022		
Net unrealized gain on interest rate swap agreements Net payments on interest rate swap agreements	\$	92 (17)	\$ 2,401 (361)		
Total interest rate swap activities	\$	75	\$ 2,040		

#### Note 6 - Property and Equipment, Net

Property and equipment, net as of December 31 consists of the following (in thousands):

	2023			2022
Land Land improvements Buildings and improvements Equipment	\$	23,590 21,419 209,868 31,747	\$	23,327 21,250 204,486 30,801
		286,624		279,864
Accumulated depreciation		(186,279)		(177,515)
		100,345		102,349
Construction in progress		2,040		2,488
Property and equipment, net	\$	102,385	\$	104,837

#### Note 7 – Long-Term Debt, Net

Long-term debt, net as of December 31 consists of the following (in thousands):

	2023	2022		
Obligated group:				
Series 2013 Tax-Exempt Fixed-Rate Revenue Bonds (Series 2013 Bonds) due 2035, principal due in annual installments and fixed interest of 2.00% to 5.00% due semi-annually; secured by deeds of trust.	\$ 36,590	\$	38,250	
Series 2012 Tax-Exempt Fixed-Rate Revenue Bonds (Series 2012 Bonds) due 2034, principal due in annual installments and fixed interest of 2.00% to 5.25% due semi-annually; secured by deeds of trust.	25,590		26,815	
Series 2022 Tax-Exempt Variable-Rate Revenue and Refunding Bonds (Series 2022 Bonds) due 2029, payments of principal and variable interest due monthly (5.72% at December 31, 2023); held under a bank direct placement agreement; secured by deeds of trust.	17,936		23,446	
Nonobligated:				
Note payable to Lument due 2050, principal and interest of 3.07% due in monthly installments of \$53; insured by U.S. Department of Housing and Urban Development under Section 232, pursuant to Section 223(f); secured by deed of trust.	11,585		11,863	
Note payable to Lument due 2047, principal and interest of 2.45% due in monthly installments of \$32; insured by U.S. Department of Housing and Urban Development under Section 232, pursuant to Section 223(f); secured by deed of trust.	6,930		7,139	
Note payable to First Republic Bank due 2035, principal and interest of 3.85% due in monthly installments of \$40.	 4,556		4,852	
Unamortized premiums	103,187 2,572		112,365 2,789	
Unamortized deferred financing costs	 (2,179)		(2,463)	
Loop, current maturities, not of promiums and deformed	103,580		112,691	
Less: current maturities, net of premiums and deferred financing costs of \$73 and \$95 in 2023 and 2022, respectively	(9,568)		(9,872)	
	\$ 94,012	\$	102,819	

Maturities, excluding unamortized premiums and deferred financing costs, of long-term debt are as follows (in thousands):

#### Years Ending December 31,

2024	\$	9,641
2025 2026		5,243
2027		5,465 5,706
2028		5,700 5,957
Thereafter		71,175
	\$	103,187
	<u>Ψ</u>	100,107

The total amount of long-term debt supported by direct placement agreements as of December 31, 2023 and 2022 was approximately \$17.9 million and \$23.4 million, respectively. Eskaton pays fees on its direct placement facility with Truist Commercial Equity, Inc. of 1.501% per annum, plus a percentage of 1-month Secured Overnight Financing Rate (SOFR). These fees are included in interest and amortization expense in the accompanying consolidated statements of operations and changes in net assets.

Interest and amortization expense related to long-term debt for the years ended December 31 comprises the following (in thousands):

	2023		 2022	
Obligated Group: Interest on bonds and notes Letter of credit and other financing fees Amortization of debt issuance costs	\$	4,110 32 159	\$ 3,786 38 152	
Nonobligated: Interest on bonds and notes Amortization of debt issuance costs		826 38	 853 38	
	\$	5,165	\$ 4,867	

The Series 2022 Bonds, Series 2013 Bonds, and Series 2012 Bonds are subject to restrictive covenants contained in the Master Indenture. The Series 2022 Bonds are also subject to additional covenants contained in the direct placement agreement with Truist Commercial Equity, Inc. Under the Master Indenture, Eskaton is required to maintain certain deposits with a trustee that are included in assets limited as to use. The Master Indenture and related direct placement agreement also, among other things, require Eskaton to maintain specified debt service coverage ratios and days cash on hand, place limits on Eskaton on the incurrence of additional long-term debt, and require Eskaton to report material adverse changes. Management believes Eskaton was in compliance with the various covenants as of and for the year ended December 31, 2023, with the exception of the debt service coverage ratio covenant associated with the First Republic Bank note payable related to The Reutlinger Community. Eskaton did not seek a waiver from First Republic Bank, and instead paid off the \$4.6 million outstanding note balance on January 5, 2024. EPI funded \$4.0 million of the First Republic Bank loan payoff, and this amount will be repaid to EPI by The Reutlinger Community in \$44 thousand monthly installments of principal and interest at 6.0%, with the final payment due January 2034. Because a waiver was not obtained and full payment of the note payable was imminent, the \$4.6 million outstanding balance on the First Republic Bank note payable has been classified as current maturities of long-term debt in the accompanying consolidated balance sheet as of December 31, 2023.

The notes payable to Lument are also subject to restrictive covenants, including the requirement to maintain certain deposits with the lender. Such deposits include mortgage insurance premiums, property taxes, and property insurance escrow accounts. The lender also holds reserve accounts for capital replacement reserves and residual receipts. All such escrow accounts and reserve accounts are included in assets limited as to use. Disbursements from the reserve accounts for the proper purpose may be made only after receiving consent in writing from the U.S. Secretary of Housing and Urban Development.

The Series 2006 Bonds were held by Compass Mortgage Corporation under a direct placement agreement expiring May 31, 2022. The Series 2008A Bonds were held by U.S. Bank, N.A. under a direct placement agreement expiring December 1, 2025. Both the Series 2006 Bonds and Series 2008A Bonds were refinanced with the Series 2022 Bonds in August 2022. The Series 2022 Bonds are held by Truist Commercial Equity, Inc. under a direct placement agreement expiring August 31, 2029.

#### Note 8 - Retirement Plans

Eskaton has a defined benefit cash balance pension plan (the "Pension Plan") whereby, a participant's monthly rate of retirement benefits shall equal one twelfth of the amount determined in accordance with the Pension Plan provisions. A participant may elect an optional form of benefit, including a single lump-sum payment. The Pension Plan covers all employees of Eskaton, EPI, EVGV, EVR, EVP, ELGB, EFWL, Eskaton Foundation, and LD who have attained the age of 21 after completion of one year of service in which the employee completes 1,000 hours of service. The Pension Plan requires five benefit years to vest.

Eskaton also maintains a Supplemental Executive Retirement Plan ("SERP") that provides supplemental funds for retirement or death for selected key employees of Eskaton in the event that the Pension Plan benefits of such individuals are less than the specified target. The SERP is a nonqualified plan intended to meet the requirements of an ineligible deferred compensation plan as described in Section 457(f) of the Internal Revenue Code of 1986. The benefit under the SERP is offset by certain portions of the Pension Plan. It is expected over time that the benefits payable from the SERP will be nearly completely offset by the cash balance pension plan.

The Pension Plan was frozen effective December 31, 2022, and management anticipates terminating the plan during 2024, although the actual termination date may extend to a future period. No additional employee service credits will accrue after December 31, 2022, however interest credits will accrue until the plan is formally terminated. Eskaton also intends to modify or replace the SERP at an undetermined future date.

As a replacement for the Pension Plan, Eskaton began offering participation in a 401(k) retirement plan (the "Eskaton 401(k) Plan") to substantially all employees beginning January 1, 2023. Employees are eligible to participate in the Eskaton 401(k) Plan upon reaching age 18 and 90 days of eligible service. Employee deferral amounts are subject to Internal Revenue Service annual limitations. The Eskaton 401(k) Plan provides for employer matching contributions of up to 4% of employee compensation with immediate vesting.

The following table presents the changes in the benefit obligations, fair value of assets, and funded status of the Pension Plan and SERP as of December 31 (in thousands):

	Eskaton Retirement Plan			SERP				
		2023		2022		2023		2022
Benefit obligation, beginning of year	\$	32,553	\$	34,987	\$	1,143	\$	2,170
Service cost		-		1,053		35		35
Interest cost		1,446		882		44		52
Benefits paid		(7,472)		(1,879)		(976)		-
Plan amendment		· -		394		` -		-
Curtailment		-		(542)		-		-
Actuarial (gain) loss		(1,897)		(2,342)		1,022		(1,114)
Benefit obligation, end of year	\$	24,630	\$	32,553	\$	1,268	\$	1,143
Fair value of assets, beginning of year Return (loss) on plan assets Benefits paid	\$	32,380 1,157 (7,472)	\$	39,652 (5,393) (1,879)	\$	- - -	\$	- - -
Fair value of assets, end of year	\$	26,065	\$	32,380	\$		\$	
Funded status at end of year (recognized in unfunded pension obligation and funded pension obligation in the consolidated balance sheets)	\$	1,435	\$_	(173)	\$	(1,268)	\$	(1,143)

The accumulated benefit obligation for the Pension Plan was \$24.6 million and \$32.6 million as of December 31, 2023 and 2022, respectively. For the year ended December 31, 2023, the Pension Plan experienced gains of \$1.9 million and \$2.3 million, respectively, related to changes in the benefit obligation primarily due to changes in interest rates and assumptions pertaining to termination measurements. Termination measurements were applied upon freezing the plan in 2022, and again in 2023 upon Eskaton terminating the employment of several hundred plan participants in conjunction with the sale of its three standalone skilled nursing care centers.

Net periodic benefit cost recognized and other changes in plan assets and benefit obligations, which are excluded from (deficiency) excess of revenues, gains, and other support over expenses, in 2023 and 2022 are as follows (in thousands):

	Eskaton Ret	irement	Plan	SE	RP.		
	2023		2022	2023		2022	
Service cost Interest cost Expected return on plan assets Amortization of prior service cost	\$ (1,446) 1,367	\$	(1,053) (882) 2,678 (614)	\$ (35) (44) -	\$	(35) (52) -	
Amortization of net gain (loss) Curtailment charge	(100)		(213) (2,224)	457 -		336	
Settlement charge	 (1,822)		-	 1,396			
Net periodic benefit cost recognized	 (2,001)		(2,308)	 1,774		249	
Other changes in plan assets and benefit obligations recognized in net assets (deficit) without donor restrictions:							
Net actuarial gain (loss) Prior service cost	1,786		(4,973) 220	(1,480)		778	
Impact of curtailment accounting			2,224	-		-	
Impact of settlement accounting	 1,822			 (1,396)			
Total recognized in net assets (deficit) without donor restrictions	3,608		(2,529)	 (2,876)		778	
Total recognized in net periodic benefit cost and net assets (deficit) without donor restrictions	\$ 1,607_	\$	(4,837)	\$ (1,102)	\$	1,027	

Weighted average assumptions used are as follows:

	Eskaton Retirer	ment Plan	SERP	<u> </u>
	2023	2022	2023	2022
Discount rate - benefit obligation	5.74%	5.35%	5.20%	5.35%
Discount rate - benefit cost	5.35%	2.60%	5.35%	2.60%
Expected rate of return on plan assets	4.50%	4.50%	n/a	n/a
Rate of compensation increase	n/a	5.00%	4.00%	4.00%

Eskaton's expected rate of return on plan assets is based on the portfolio as a whole and not on the sum of the returns on individual asset categories. The return is based exclusively on historical returns, without adjustments.

**Measurement date** – The measurement date used to determine pension benefit measures for the plans is December 31.

**Cash flows** – Eskaton expects to contribute \$0 to the Pension Plan and \$0.2 million to the SERP during the fiscal year ending December 31, 2024.

The benefits expected to be paid are as follows (in thousands):

Years Ending December 31,	Eskaton Retirement Plan SERP							
2024	\$	24,631	\$	116				
2025		-		306				
2026		-		106				
2027		-		115				
2028		-		125				
2029-2033		-		1,150				

The expected benefits are based on the same assumptions used to measure Eskaton's benefit obligation as of December 31, 2023, and include estimated future employee service. The expected pension benefits assume termination of the plan in 2024, although the actual termination date may extend to a future period.

**Plan assets** – Eskaton's investment policy for the retirement plans state the overall investment objectives of the accounts. It also contains a target asset mix and asset mix restrictions, which in combination with the skills of each investment manager should achieve these objectives.

The objectives of the account are expected to be pursued as a long-term goal designed to maximize the returns without exposure to undue risk. Each investment manager's greatest concern is expected to be the long-term appreciation of the assets and consistency of total portfolio returns. Management expects the account to exceed (net of fees) the composite benchmark relevant to the target asset allocation defined in the investment policy.

Target Asset Mix Table
Overall Portfolio

	Minimum	Target	Maximum	
Asset Class	Percentage Percentage Pe			
Domestic equities	30%	45%	60%	
Real estate	0%	5%	10%	
International equities	10%	15%	20%	
Domestic fixed income	15%	25%	35%	
Alternative investments	0%	10%	20%	

The asset allocations of plan assets as of December 31 are as follows (in thousands):

			Fair Value Measurements at Reporting Date Using						
	Dec	December 31, 2023		ted prices ve Markets Identical s (Level 1)	Obse	ant Other ervable (Level 2)	Unobs	ficant ervable Level 3)	
Cash Mutual funds U.S. government bonds Pooled separate account	\$	293 1,157 24,041 574	\$	293 1,157 24,041	\$	- - - 574	\$	- - -	
Total assets in the fair value hierarchy	\$	26,065	\$	25,491	\$	574	\$		
			F	air Value Mea	asuremen	ts at Report	ng Date U	sing	
	December 31, 2022		in Acti for	ted prices ve Markets Identical s (Level 1)	Obse	ant Other ervable (Level 2)	Unobs	ficant ervable Level 3)	
Cash Common stocks U.S. government bonds	\$	2,734 1 29,645	\$	2,734 1 29,645	\$	- - -	\$	- - -	
Total assets in the fair value hierarchy	\$	32,380	\$	32,380	\$		\$	_	

There were no significant transfers between plan assets with inputs with quoted prices in active markets for identical assets (Level 1) and assets with inputs with significant other observable inputs (Level 2) during the years ended December 31, 2023 and 2022.

#### Note 9 - Continuing Care Retirement Communities

#### **Eskaton Village Carmichael**

Eskaton Village Carmichael ("EVC") is a licensed continuing care community offering independent living, assisted living for those residents' needing assistance with two or more of the activities of daily living and residents with cognitive impairments, and skilled nursing for all other residents. EVC is located on a 37-acre parcel of land in Carmichael, California, and consists of the following living units:

Unit Type	Number ofUnits
Apartments	201
Cottages	94
Assisted living	38
Assisted living - special care unit	20
Skilled nursing	35
-	

Residents of EVC's apartments and cottages pay a membership or entrance fee and sign a membership or residence agreement, which has been approved by the Continuing Care Contracts Branch of the California Department of Social Services. The nonrefundable membership agreement results in a payment to the resident only from reoccupancy proceeds of that apartment or cottage. Residents may resell their membership to another qualified individual, and Eskaton receives a transfer fee of 10% of the original membership fee amount, capped at a maximum of 10% of the new sales price. In addition, appreciation in excess of the original membership fee amount is shared equally between the resident and Eskaton.

#### **The Reutlinger Community**

TRC is a 60-bed skilled nursing and 116-unit assisted living and memory care facility in Danville, California. Beginning December 5, 2016, TRC was certified by the State of California Department of Social Services with a provisional license to operate as a CCRC and enter into continuing care contracts with the residents of the community. A permanent license was issued to TRC in 2019.

TRC receives an entrance fee when residents enter into a continuing care agreement. The continuing care agreement is inclusive of care and services, as defined in the agreement. In exchange for a fixed entrance fee and monthly resident service fees, the resident has the right to occupy a unit and continue using the services of the community during his or her lifetime.

CCRC membership and entrance fees provide residents with material rights that are treated as performance obligations satisfied over time as services are rendered. EVC's refundable residence agreement requires an entrance fee, which is deferred and amortized on a straight-line basis over the life expectancy of the residents. Refundable entrance fees totaled \$363 thousand and \$160 thousand as of December 31, 2023 and 2022, respectively.

The change in deferred entrance fees during the years ended December 31, 2023 and 2022, consists of the following activity (in thousands):

		2023	 2022
Balance, beginning of year	\$	8,689	\$ 7,446
New fees received		660	2,911
Appreciation of resale contracts		1,070	777
Amortization of fees		(1,696)	(2,117)
Other		6	(328)
Balance, end of year	_\$	8,729	\$ 8,689

Eskaton is obligated to provide future services and the use of the CCRC communities to residents. Residents are charged monthly maintenance fees, which are used to pay routine operating expenses. Management has determined that the deferred revenue from unamortized membership and entrance fees and future monthly service fees exceeds the present value of the net cost of future services and use of the CCRC communities to be provided to residents as of December 31, 2023 and 2022, discounted at 4.5% for both EVC and TRC. Accordingly, Eskaton has not recorded a liability to provide future services as of December 31, 2023 and 2022.

#### Note 10 - Self-Insured Employee Health and Workers' Compensation

Eskaton is self-insured for employee health and workers' compensation up to \$175,000 and \$1 million per claim, respectively. Eskaton maintains stop-loss insurance policies for employee health and workers' compensation with a limit of \$0 per claim and statutory limits, respectively. Accruals have been made for estimated liabilities, including estimates for incurred but not reported claims. Eskaton has recorded a liability of \$2.5 million and \$2.8 million as of December 31, 2023 and 2022, respectively, in relation to employee health. Eskaton has recorded a liability of \$8.3 million and \$9.0 million as of December 31, 2023 and 2022, respectively, in relation to workers' compensation. Eskaton is required to participate as a member in the State of California Self-Insurers' Security Fund, a not-for-profit mutual benefit corporation, to secure its liabilities for self-insured workers' compensation. In Eskaton's past experience, no claims have been made against this financial instrument. Management does not expect any material loss to result from this off-balance-sheet instrument because performance is not expected to be required and, therefore, is of the opinion that the fair value of this instrument is zero. Any related insurance recovery receivables are recorded as due from liability insurer in the accompanying consolidated balance sheets.

#### Note 11 - Professional Liability Insurance

Eskaton maintains claims-made commercial professional liability insurance coverage with California Healthcare Insurance Company covering losses up to \$5 million per claim, annual aggregate of \$15 million, with a \$25,000 deductible per claim. Eskaton also purchases excess professional liability insurance coverage of \$10 million per claim and \$10 million aggregate over the primary insurance coverage limits. Eskaton has recorded a liability of \$1.9 million and \$1.7 million for the tail exposure as of December 31, 2023 and 2022, respectively. In accordance with ASC 954-450, *Health Care Entities—Contingencies*, Eskaton has also recorded a liability of \$7.8 million and \$6.1 million as of December 31, 2023 and 2022, respectively, for estimated claim liabilities insured under its liability policy. \$1.9 million and \$1.7 million are recorded as professional liability and \$7.8 million and \$6.1 million are recorded as other current liabilities in the accompanying consolidated balance sheets as of December 31, 2023 and 2022, respectively. Any related insurance recovery receivables are recorded as due from liability insurer in the accompanying consolidated balance sheets.

#### Note 12 - Commitments and Contingencies

Various legal settlements were reached that resulted in professional fees expense of \$2.7 million and \$0.3 million in the accompanying consolidated statements of operations and changes in net assets for the years ended December 31, 2023 and 2022, respectively.

Eskaton is a defendant in other various legal actions arising from its normal conduct of business. It is the opinion of Eskaton's management, after consulting with legal counsel, that the outcome of such matters will not have a material adverse effect on the consolidated financial position or results of operations of Eskaton.

#### Note 13 - Concentrations of Credit Risk

Eskaton's financial instruments that are exposed to concentrations of credit risk consist primarily of bank demand deposits in excess of Federal Deposit Insurance Corporation ("FDIC") and Security Investor Protection Corporation ("SIPC") limits and its accounts receivable.

Eskaton's operating facilities are located primarily in the Sacramento, California, metropolitan area. Eskaton grants credit without collateral to its patients and residents, most of whom are insured under third-party payor agreements.

Accounts receivable, net from patients and third-party payors as of December 31 are as follows (in thousands):

				2023	 2022
Medicare Medi-Cal Other third-party payors Patients and residents			\$	1,647 1,693 2,789 459	\$ 2,058 3,168 3,727 1,434
			\$	6,588	\$ 10,387
The following represent accounts receivable	le, net, as of	December 3	31:		
		2023		2022	2021
Accounts receivable, net	\$	6,588	\$	10,387	\$ 8,128

#### Note 14 - Natural and Functional Expenses

The consolidated financial statements report certain expense categories that are attributable to more than one service or support function. Therefore, these expenses require an allocation on a reasonable basis that is consistently applied. Costs not directly attributable to a function including depreciation, interest and amortization, and insurance and other are allocated to a function based on a units-of-service basis. Expenses related to providing these services for the years ended December 31, including expenses attributable to discontinued operations of \$54,784,000 and \$60,054,000 for the years ended December 31, 2023 and 2022, respectively, are as follows (in thousands):

				Year E	nded D	ecember 3	1, 2023				
		Program	Service	s				Support	Servic	es	
	Health ervices	esidential ervices		nmunity rvices	E	Home Based ervices	Fund	draising		eneral & Admin	 Total
Salaries and wages	\$ 29,840	\$ 34,483	\$	198	\$	2,242	\$	230	\$	24,280	\$ 91,273
Employee benefits	8,213	9,951		68		705		89		3,264	22,290
Professional fees	4,608	2,480		-		6		3		4,675	11,772
Supplies	2,505	4,070		-		64		15		1,220	7,874
Purchased services	1,517	8,003		-		-		25		5,262	14,807
Ancillary costs	3,500	353		-		-		-		-	3,853
Utilities	976	3,629		2		67		1		1,715	6,390
Insurance and other	2,520	1,594		39		171		34		6,915	11,273
Depreciation	1,193	7,278		-		-		-		939	9,410
Interest and amortization	 329	 4,551								459	 5,339
Total expenses	\$ 55,201	\$ 76,392	\$	307	\$	3,255	\$	397	\$	48,729	\$ 184,281

				Year E	Ended D	December 3	1, 2022				
		Program	Service	S				Support	Servic	es	
	Health Services	esidential Services		nmunity rvices	E	Home Based ervices	Fund	draising_		eneral & Admin	Total
Salaries and wages	\$ 31,709	\$ 29,637	\$	163	\$	1,970	\$	173	\$	20,332	\$ 83,984
Employee benefits	9,495	8,919		67		630		49		(1,379)	17,781
Professional fees	8,190	3,471		-		173		3		1,212	13,049
Supplies	2,627	3,896		-		64		29		991	7,607
Purchased services	1,580	6,925		-		-		23		5,306	13,834
Ancillary costs	2,910	286		-		-		-		-	3,196
Utilities	1,090	3,445		2		64		-		1,726	6,327
Insurance and other	2,554	1,360		44		146		4		5,852	9,960
Depreciation	1,366	7,948		-		-		-		1,170	10,484
Interest and amortization	 316	 4,237								471	5,024
Total expenses	\$ 61,837	\$ 70,124	\$	276	\$	3,047	\$	281	\$	35,681	\$ 171,246

#### Note 15 - Liquidity Disclosure

As of December 31, 2023 and 2022, Eskaton has a working capital surplus of \$55.7 million and \$46.3 million, and average days' cash on hand of 231 and 159 days, respectively.

Financial assets available for general expenditure within one year of the consolidated balance sheet date consist of the following (in thousands) as of December 31:

	 2023	 2022
Cash and cash equivalents	\$ 16,700	\$ 14,497
Investments	61,044	55,309
Accounts receivable, net	6,588	10,387
Other receivables	 5,675	 3,470
	\$ 90,007	\$ 83,663

Eskaton manages its liquidity by developing annual operating budgets that provide sufficient funds to support operating expenditures, liabilities, and other obligations. Eskaton's cash needs are expected to be met through operating revenue sources.

#### Note 16 - Health and Safety Code Section 1790(A)(3) Disclosure

The following disclosure is made pursuant to Section 1790(a)(3) of the California Health and Safety Code: no reserves are being accumulated for identified projects or contingencies.

#### Note 17 - Discontinued Operations

On September 28, 2023, Eskaton sold the real property owned and operated by EPI as three standalone skilled nursing care centers for \$35.6 million. Additionally, on December 15, 2023, EPI ceased operations of its medical homecare service provider, Eskaton Home Healthcare. Both events represent a strategic shift in Eskaton's operations, with the divestiture of its healthcare businesses creating opportunity for additional investments in the residential hospitality core of Eskaton's business.

The operating results of the divested healthcare businesses are presented separately in the accompanying consolidated statements of operations and changes in net assets as income (loss) from discontinued operations. The major classes of revenues and expenses included in income (loss) from discontinued operations for the years ended December 31 are as follows (in thousands):

	 2023	 2022
Net patient service revenue	\$ 33,832	\$ 41,753
Home based services	2,986	3,173
Government grant revenue	-	116
Other, net	458	44
Salaries and wages	(29,706)	(29,172)
Employee benefits	(7,962)	(9,143)
Professional fees	(4,524)	(6,493)
Supplies	(2,295)	(2,455)
Purchased services	(1,167)	(4,558)
Ancillary costs	(1,730)	(2,153)
Utilities	(916)	(1,086)
Insurance and other	(5,695)	(4,017)
Depreciation	(615)	(820)
Interest and amortization	(174)	(157)
Gain on sale of skilled nursing care centers	26,085	-
Loss on early repayment of debt	 	 (121)
	\$ 8,577	\$ (15,089)

The major classes of assets and liabilities of the three standalone skilled nursing care centers at December 31 are as follows (in thousands):

	2	2023		2022
Assets:		_		
Cash and cash equivalents	\$	(79)	\$	3
Accounts receivable, net		1,740		6,789
Other receivables		273		14
Inventories		-		115
Deposits and prepaid expenses		118		445
Property and equipment, net		210		7,742
Associate member/resident/patient deposits		11		58
<del>-</del>	•	0.070	•	45.400
Total assets	<u>\$</u>	2,273	\$	15,166
Liabilities:				
Accounts payable	\$	33	\$	2,130
Accrued liabilities:				
Payroll and payroll taxes		725		562
Vacation		-		999
Interest		-		17
Other		1,011		166
Due to related parties		13		11
Associate member/resident/patient deposits		11		58
Long-term debt				3,978
	\$	1,793	\$	7,921
	<u> </u>	.,. 00	<u> </u>	7,021

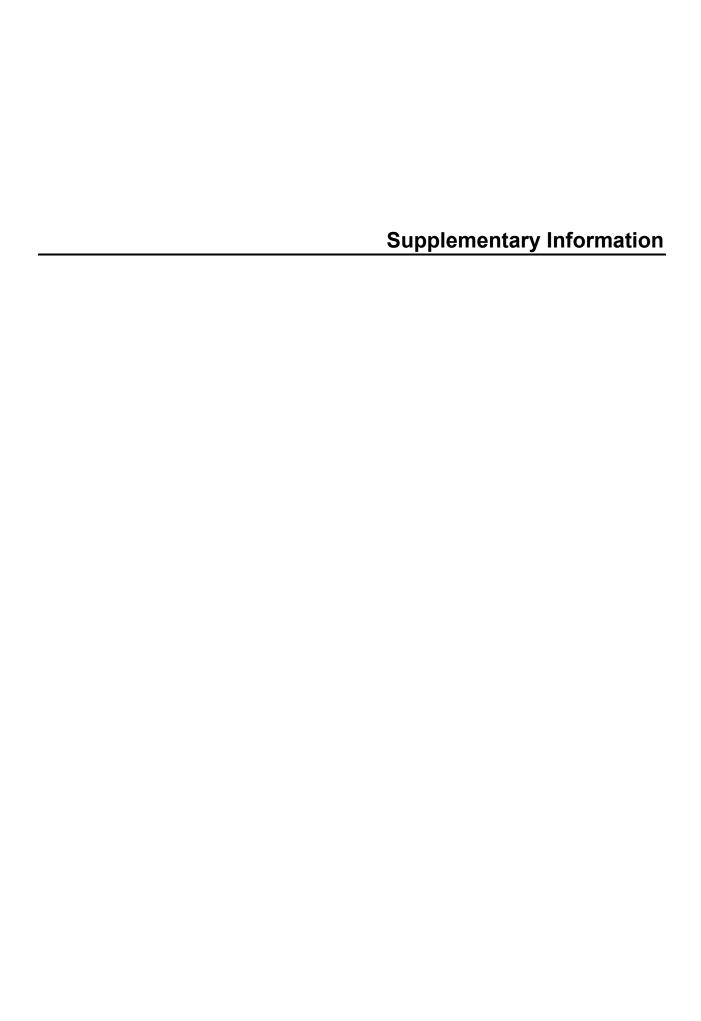
Current assets and liabilities that were not part of the real property sale were retained by Eskaton and excluded from the noncurrent assets of discontinued operations reported in the accompanying consolidated balance sheet as of December 31, 2022, which reflects the net property and equipment held for sale.

#### Note 18 - Subsequent Events

Subsequent events are events or transactions that occur after the consolidated balance sheet date, but before consolidated financial statements are issued. Eskaton recognizes in the consolidated financial statements the effects of all subsequent events that provide additional evidence about conditions that existed at the date of the consolidated balance sheet, including the estimates inherent in the process of preparing the consolidated financial statements. Eskaton's consolidated financial statements do not recognize subsequent events that provide evidence about conditions that did not exist at the date of the consolidated balance sheet, but arose after the consolidated balance sheet date and before consolidated financial statements are issued.

Eskaton executed an agreement with the California Department of Forestry and Fire Protection on February 13, 2024, for the lease of the real property formerly operated as Eskaton Lodge Cameron Park. The lease term commenced April 1, 2024, and shall end on March 31, 2034, with monthly rent payments of \$75 thousand escalating 2.0% each year of the 10-year term.

Subsequent events have been evaluated through April 19, 2024, which is the date the consolidated financial statements were issued.



#### Eskaton and Subsidiaries Consolidating Schedule – Balance Sheet December 31, 2023 (In Thousands)

	Eskaton Properties Inc.	Eskaton Villaç Grass Valley	,	Eskaton Village Roseville	Obl	katon igated ıp Total	Eskato Obligat Group Adjustmo	ed '	Eskaton Obligated Group Combined	 katon nbined	California Healthcare Consultants		Eskaton Vill Placervill	9	Eskaton Lo Granite E		Eskaton FountainWood Lodge	eutlinger imunity	Livable	e Design	skaton ndation	Total	Elimina	tions	Cons	solidated
ASSETS																										
CURRENT ASSETS																										
Cash and cash equivalents	\$ 10,493	\$ 50	3	\$ 1,789	\$	12,785	\$	-	\$ 12,785	\$ 273	\$ 72	27	\$	751	\$ 1	407	\$ -	\$ 660	\$	-	\$ 97	\$ 16,700	\$	-	\$	16,700
Assets limited as to use,																										
required for current liabilities	412	15	7	-		569		-	569	-		-		101		120	-	-		-	-	790		-		790
Investments	56,153		-	-		56,153		-	56,153	-		-		-		-	-	876		-	-	57,029		-		57,029
Accounts receivable, net	3,624	8	3	211		3,918		-	3,918	53		-		9		26	-	2,582		-	-	6,588		-		6,588
Other receivables	4,599		5	62		4,676		-	4,676	2	89	8		90		2	-	7		-	-	5,675		-		5,675
Inventories	151		3	11		175		-	175	-		-		23		20	-	29		-	-	247		-		247
Deposits and prepaid expenses	1,151	5	7	11		1,219		-	1,219	10		-		8		55	-	100		7	9	1,408		-		1,408
Due from related parties	14,896		<u> </u>			14,896	(1	,201)	13,695	 		<u> </u>								171	44	13,910	(1	3,824)		86
Total current assets	91,479	82	8	2,084		94,391	(1	,201)	93,190	 338	1,62	25	9	982	1	630		 4,254		178	 150	 102,347	(1	3,824)		88,523
ASSETS LIMITED AS TO USE, net of																										
amount required for current liabilities	6,292	2,06	6	-		8,358		-	8,358	-		-	4	412		665	_	2,054		-	1,711	13,200		-		13,200
INVESTMENTS	-		-	-		· -		-	· -	-		-		-		-	-	· -		-	4,015	4,015		-		4,015
PROPERTY AND EQUIPMENT, net OTHER ASSETS	33,167	4,79	3	11,199		49,159		(77)	49,082	1,330		-	7,6	301	8	211	-	35,724		437	-	102,385		-		102,385
Due from liability insurer	7,088		_	-		7,088		-	7,088	-		_		-		-	_	_		-	_	7,088		-		7,088
Associate member/resident/patient deposits	1,078		_	_		1,078		_	1,078	-		_		-		_	_	(10)		-	_	1,068		-		1,068
Funded pension obligation	1,435		_	-		1,435		-	1,435	-		_		-		-	_	-		-	_	1.435		-		1,435
Other	5,395		_	_		5,395		_	5,395	1,284		_		-		_	3,900	1,700		-	_	12,279		(1,225)		11,054
Due from related parties, net of current portion	3,147		<u> </u>			3,147			3,147	 		<u>-</u> .						 			 -	 3,147		(3,147)		
Total other assets	57,602	6,85	9	11,199		75,660		(77)	75,583	 2,614			8,0	013	8	876	3,900	 39,468		437	 5,726	 144,617		(4,372)		140,245
Total assets	\$ 149,081	\$ 7,68	7	\$ 13,283	\$	170,051	\$ (1	,278)	\$ 168,773	\$ 2,952	\$ 1,62	25	\$ 8,9	995	\$ 10	506	\$ 3,900	\$ 43,722	\$	615	\$ 5,876	\$ 246,964	\$ (1	8,196)	\$	228,768

# Eskaton and Subsidiaries Consolidating Schedule – Balance Sheet (Continued) December 31, 2023 (In Thousands)

CHIPSEL FLABRET MADE NO SETTING STORM STOR		Eskaton Properties Inc.	Eskaton Village Grass Valley	Eskaton Village Roseville	Eskaton Obligated Group Total	Eskaton Obligated Group Adjustments	Eskaton Obligated Group Combined	Eskaton Combined	California Healthcare Consultants	Eskaton Village Placerville	Eskaton Lodge Granite Bay	Eskaton FountainWood Lodge	The Reutlinger Community	Livable Design	Eskaton Foundation	Total	Eliminations	Consolidated
Part	LIABILITIES AND NET ASSETS (DEFICIT)																	
Contract proteins of defended serence form   1.47																		
Manusolitide CRC entirense		\$ 2,624	\$ 920	\$ 1,098	\$ 4,642	\$ -	\$ 4,642	\$ -	\$ -	\$ 205	\$ 272	\$ -	\$ 4,449	\$ -	\$ -	\$ 9,568	\$ -	\$ 9,568
Property of the Control of Control o		1 3/17	_	_	1 347	_	1 3/17	_	_	_	_	_	_	_	_	1 347	_	1 347
Accounted payable				-		-		-	-	-	-	-	-	6	-		-	
Payside payside passes   1,840   1,561   2,71   2,023   2,023   1,421   2,122   2,023   1,57   2,023   2,023   1,57   2,023	·			104		_		(2)	1	83	116	_	387	-	41		-	
Vaciation 1,167 92 142 1,421 1,421 4,9 235 115 93 4,69 1 2,09 2,00 2,302 1,00 1,00 1,00 1,00 1,00 1,00 1,00 1,		, -			,		,	( )								-,		-,
Current portion of self-marred varying compensation in 1,429	Payroll and payroll taxes	1,840	156	27	2,023	-	2,023	17		12	62	-		-	-		-	
worker Compensation         1.429 <td>Vacation</td> <td>1,187</td> <td>92</td> <td>142</td> <td>1,421</td> <td>-</td> <td>1,421</td> <td>49</td> <td>235</td> <td>115</td> <td>93</td> <td>-</td> <td>469</td> <td>-</td> <td>-</td> <td>2,382</td> <td>-</td> <td>2,382</td>	Vacation	1,187	92	142	1,421	-	1,421	49	235	115	93	-	469	-	-	2,382	-	2,382
Self-mured employee health plane   2,500   153   65   453   2,453   453   2,453   453   2,453   453   2,453   453   2,453   453   2,45																		
Interest   305			-	-		-		-	-	-	-	-	-	-	-		-	
Other LABILITIES   1,81			-	-		-		-	-	-	-	-	-	-	-		-	
Diese freisitendes parties 186 1 1,201 1,308 1,201 197 4,874 988 447 274 1,160 5,454 90 426 13,010 (13,824) 280 Total current liabilities 2,201 1,401 2,600 2,600 1,201 2,500 4,800 1,600 1,600 98 1,600 1,600 1,600 98 534 46.07 (13,824) 32,800 TOTER LIABILITIES  Self-insured workers' compensation, end of current portion 6,825						-		-	-			-		-	-		-	
Total current liabilities			03			(1.201)		- 1 071				1 160		- 00			(12 924)	
OTHER LIABILITIES  Self-insured workers' compensation, end of current portion  6.825  1.685  6.825  1.685  6.825  1.685  1.685  1.685  1.685  1.685  1.685  1.685  1.685  1.686	Due to related-parties									447		1,100			420			
Self-insured workers' compensation, not of current portion 6,825	Total current liabilities	22,631	1,481	2,688	26,800	(1,201)	25,599	4,938	1,626	916	883	1,160	10,875	96	534	46,627	(13,824)	32,803
Part	OTHER LIABILITIES																	
Interest rate swap agreements	Self-insured workers' compensation,																	
Unfunded pension obiligation 1,288	· ·	6,825	-			-		-	-	-	-	-	-	-	-		-	
Professional liability 1,908 -			-	1,163		-		-	-	-	-	-	-	-	-		-	
Associate member/resident/patient deposits 1,078 1,078 1,077 1,081			-	-		-		-	-	-	-	-	-	-	-		-	
Other	•		-	-		-		-	-	-	-	-	-	-	-		-	
Due to related-parties, net of current portion   1,086   -   1,166   12,252   -   -   -   -   -   -   -   -   -		1,078	-	3	1,081	-	,	-	-	-	-	-	-	-	-	1,081	-	
11,086   -   1,166   12,252   -   12,252   -   12,252   -   -   -   -   -   -   3,147   -   -   -   -   15,399   (3,147)   12,252		1	-	-	/	-	/	-	-	-	-	2 4 4 7	-	-	-	2 4 4 7	(2.447)	7
LONG-TERM DEBT, net of current maturities 46,470 17,963 12,204 76,637 - 76,637 - 76,637 - 6,471 10,904 - 6 - 6 - 6,471 10,904 - 6 - 6 - 94,012 - 94,012 REFUNDABLE CORC ENTRANCE FEES 298 - 298 - 298 - 298 - 6 - 298 - 6 - 6 - 6 - 6 - 6 - 6 - 6 - 6 - 6 -	Due to related-parties, flet of current portion				<del></del>	<del></del>				<del></del>		3,147	· ———	<del></del>	<del></del>		(3, 147)	<del></del>
REFUNDABLE CCR C ENTRANCE FEES 298 - 298 - 298 - 298 - 298 - 298 - 298 - 298 - 298 - 298 - 363 - 363 DEFERRED REVENUE FROM UNAMORTIZED CCRC ENTRANCE FEES, net of current portion 7,382 - 7,38		11,086		1,166	12,252		12,252					3,147	·			15,399	(3,147)	12,252
DEFERRED REVENUE FROM UNAMORTIZED CRCC ENTRANCE FEES, net of current portion 7,382 7,382 - 7,382	LONG-TERM DEBT, net of current maturities	46,470	17,963	12,204	76,637	-	76,637	-	-	6,471	10,904	-	-	-	-	94,012	-	94,012
ENTRANCE FEES, net of current portion 7,382 7,382 - 7,382			-	-	298	-	298	-	-	· -	-	-	65	-	-	363	-	
Total liabilities 87,867 19,444 16,058 123,369 (1,201) 122,168 4,938 1,626 7,387 11,787 4,307 10,940 96 534 163,783 (16,971) 146,812  NET ASSETS (DEFICIT)  Net assets (deficit) without donor restrictions Net assets (deficit) without donor restrictions Net assets with donor restrictions 17 - 7 - 7 - 7 - 7 - 7 - 7 - 7 - 7 - 7																		
NET ASSETS (DEFICIT) Net assets (deficit) without donor restrictions Net assets (deficit) without donor restrictions Net assets with donor restrictions of 1,214 (11,757) (2,775) 46,682 (77) 46,695 (1,986) (1) 1,608 (1,281) (407) 28,746 519 3,527 77,323 (1,225) 76,098	ENTRANCE FEES, net of current portion	7,382			7,382		7,382									7,382		7,382
Net assets (deficit) without donor restrictions         61,207         (11,757)         (2,775)         46,675         (77)         46,598         (1,986)         (1)         1,608         (1,281)         (407)         28,746         519         3,527         77,323         (1,225)         76,098           Net assets with donor restrictions         7         -         -         7         -         -         7         -         -         5,858         -         5,858           Total net assets (deficit)         61,214         (11,757)         (2,775)         46,682         (77)         46,605         (1,986)         (1)         1,608         (1,281)         (407)         32,782         519         5,342         83,181         (1,225)         81,956	Total liabilities	87,867	19,444	16,058	123,369	(1,201)	122,168	4,938	1,626	7,387	11,787	4,307	10,940	96	534	163,783	(16,971)	146,812
Net assets with donor restrictions         7         -         -         7         -         7         -         7         -         7         -         5,858         - <t< td=""><td>NET ASSETS (DEFICIT)</td><td></td><td></td><td></td><td></td><td></td><td></td><td></td><td></td><td></td><td></td><td></td><td></td><td></td><td></td><td></td><td></td><td></td></t<>	NET ASSETS (DEFICIT)																	
Total net assets (deficit) 61,214 (11,757) (2,775) 46,682 (77) 46,605 (1,986) (1) 1,608 (1,281) (407) 32,782 519 5,342 83,181 (1,225) 81,956		61,207	(11,757)	(2,775)	46,675	(77)	46,598	(1,986)	(1)	1,608	(1,281)	(407)		519			(1,225)	
	Net assets with donor restrictions	7			7		7						4,036		1,815	5,858		5,858
Total liabilities and net assets (deficit) \$ 149,081 \$ 7,687 \$ 13,283 \$ 170,051 \$ (1,278) \$ 168,773 \$ 2,952 \$ 1,625 \$ 8,995 \$ 10,506 \$ 3,900 \$ 43,722 \$ 615 \$ 5,876 \$ 246,964 \$ (18,196) \$ 228,768	Total net assets (deficit)	61,214	(11,757)	(2,775)	46,682	(77)	46,605	(1,986)	(1)	1,608	(1,281)	(407)	32,782	519	5,342	83,181	(1,225)	81,956
	Total liabilities and net assets (deficit)	\$ 149,081	\$ 7,687	\$ 13,283	\$ 170,051	\$ (1,278)	\$ 168,773	\$ 2,952	\$ 1,625	\$ 8,995	\$ 10,506	\$ 3,900	\$ 43,722	\$ 615	\$ 5,876	\$ 246,964	\$ (18,196)	\$ 228,768

### **Eskaton and Subsidiaries**

# Consolidating Schedule – Operations and Changes in Net Assets (Deficit) Year Ended December 31, 2023 (In Thousands)

	Eskaton Properties Inc.	Eskaton Village Grass Valley	Eskaton Village Roseville	Eskaton Obligated Group Total	Eskaton Obligated Group Adjustments	Eskaton Obligated Group Combined	Eskaton Combined	California Healthcare Consultants	Eskaton Village Placerville	Eskaton Lodge Granite Bay	Eskaton FountainWood Lodge	The Reutlinger Community	Livable Design	Eskaton Foundation	Total	Eliminations	Consolidated
NET ASSETS (DEFICIT) WITHOUT DONOR RESTRICTIONS																	
Revenue, gains, and other support:  Resident service revenue, including																	
amortization of CCRC entrance fees	\$ 51.991	\$ 10.494	\$ 9.017	\$ 71,502	\$ -	\$ 71,502	\$ -	¢	\$ 5,161	\$ 7.902	¢	\$ 18,438	¢	¢	\$ 103.003	¢	\$ 103,003
Home based services	Ψ 51,551	Ψ 10,757	Ψ 5,017	Ψ 71,502	Ψ - -	Ψ /1,502	737	Ψ -	ψ 3,101	Ψ 1,302	Ψ -	Ψ 10,400	Ψ - -	Ψ - -	737	Ψ - -	737
Other, net	10,955	337	975	12,267	(1,260)	11,007	1	10,903	914	48	_	3,084	23	351	26,331	(2,423)	23,908
			• ———														
Total revenues, gains, and other support	62,946	10,831	9,992	83,769	(1,260)	82,509	738	10,903	6,075	7,950		21,522	23	351	130,071	(2,423)	127,648
Expenses:																	
Salaries and wages	29,027	3,519		36,931	-	36,931	848	8,415	2,907	2,633	-	10,032	=	105	61,871	-	61,871
Employee benefits	4,588	1,105		6,865	-	6,865	267	2,481	907	808	-	2,662	-	34	14,024	-	14,024
Professional fees	4,183	817	38	5,038	-	5,038	-	-	13	584	-	1,610	-	3	7,248	-	7,248
Supplies	2,403	882	695	3,980	-	3,980	15	-	338	575	-	654	-	17	5,579	-	5,579
Purchased services	9,103	1,479	1,152	11,734	(1,260)	10,474	180	-	685	790	-	3,266	6	18	15,419	(1,779)	13,640
Ancillary costs	737	27	68	832	-	832	-	-	21	34	-	1,236	-	-	2,123	-	2,123
Utilities	2,991	634	294	3,919	-	3,919	6	6	297	320	-	922	3	1	5,474	-	5,474
Insurance and other	3,175	500	381	4,056	-	4,056	155	2	226	309	-	820	14	640	6,222	(644)	5,578
Depreciation	4,505	776	640	5,921	(9)	5,912	21	-	519	695	-	1,606	42	-	8,795	-	8,795
Interest and amortization	2,566	890	845	4,301		4,301			218	451		195			5,165		5,165
Total operating expenses	63,278	10,629	9,670	83,577	(1,269)	82,308	1,492	10,904	6,131	7,199		23,003	65	818	131,920	(2,423)	129,497
Income (loss) from operations	(332)	202	322	192	9	201	(754)	(1)	(56)	751		(1,481)	(42)	(467)	(1,849)		(1,849)
Nonoperating revenue (expenses):																	
Investment income (loss)	6.797	71	(5)	6,863	_	6,863	_	_	2	4	_	472	_	467	7,808	_	7,808
Interest rate swap activities			75	75	_	75	_	_	-	-	_	-1.2	_		75	_	75
Other components of net periodic pension (cost) benefit	(192)	_	-	(192)	_	(192)	_	_	_	_	_	_	_	_	(192)	_	(192)
Gain on disposal of property and equipment	28	_	_	28	_	28	_	_	_	_	_	_	_	_	28	_	28
Other	258	-	-	258	-	258	-	-	_	-	-	-	-	14	272	-	272
	-						-	-		-	-						
Total nonoperating revenue (expenses), net	6,891	71	70	7,032		7,032		-	2	4_		472	-	481	7,991		7,991
Excess (deficiency) of revenues, gains, and other support over expenses	\$ 6,559	\$ 273	\$ 392	\$ 7,224	\$ 9	\$ 7,233	\$ (754)	\$ (1)	\$ (54)	\$ 755	\$ -	\$ (1,009)	\$ (42)	\$ 14	\$ 6,142	\$ -	\$ 6,142

### **Eskaton and Subsidiaries**

# Consolidating Schedule – Operations and Changes in Net Assets (Deficit) (Continued) Year Ended December 31, 2023 (In Thousands)

NET ASSETS WITHOUT DONOR RESTRICTIONS		skaton erties Inc.	on Village ss Valley	n Village seville	Ob	skaton ligated up Total	Eska Obliga Gro Adjustr	ated up	Obliç Gre	caton gated oup bined	Esk Com		Califorr Healthc Consulta	are	on Village cerville	n Lodge ite Bay	Eskaton FountainWo Lodge		The Reutlinger Community	Livable I	Design_	Eskat Founda		Tot	al	Eliminations	Cons	solidated
Excess (deficiency) of revenues, gains, and other support over expenses (page 44) Pension related changes other than net periodic pension cost Transfers between related entities	\$	6,559 732 (194)	\$ 273 - 577	\$ 392 - -	\$	7,224 732 383	\$	9 -	\$	7,233 732 383	\$	(754) - -	\$	(1) - -	\$ (54) - (308)	\$ 755 - (713)	\$	- \$ - <u>-</u> _	(1,009) - -	\$	(42) - -	\$	14 - 638	\$	6,142 \$ 732	- - -	\$	6,142 732
Change in net assets (deficit) without donor restrictions before discontinued operations Income (loss) from discontinued operations	3	7,097 8,577	850 -	392		8,339 8,577		9		8,348 8,577		(754)		(1)	(362)	42		-	(1,009)		(42)		652		6,874 8,577	-		6,874 8,577
Change in net assets (deficit) without donor restrictions		15,674	850	392		16,916		9		16,925		(754)		(1)	(362)	42		-	(1,009)		(42)		652	,	15,451	-		15,451
NET ASSETS (DEFICIT) WITHOUT DONOR RESTRICTIONS, beginning of year		45,533	(12,607)	 (3,167)		29,759		(86)		29,673		(1,232)			 1,970	 (1,323)	(4	107)	29,755		561		2,875	(	61,872	(1,225)		60,647
NET ASSETS WITHOUT DONOR RESTRICTIONS, end of year	\$	61,207	\$ (11,757)	\$ (2,775)	\$	46,675	\$	(77)	\$	46,598	\$	(1,986)	\$	(1)	\$ 1,608	\$ (1,281)	\$ (4	107) \$	28,746	\$	519	\$	3,527	\$	77,323 \$	(1,225)	\$	76,098
NET ASSETS WITH DONOR RESTRICTIONS Contributions Change in assets held in trust by others Investment income Net assets released from restriction used for operations	\$	- - -	\$ - - -	\$ - - -	\$	- - -	\$	- - - -	\$	- - -	\$	- - -	\$	- - -	\$ - - -	- - -	\$	- \$ - -	3 43 47 - (492)	\$	- - -	\$	51 14 226 (196)	\$	94 \$ 61 226 (688)	- - -	\$	94 61 226 (688)
Change in net assets with donor restrictions		-	-	-		-		-		-		-		-	-	-		-	(402)		-		95		(307)	-		(307)
NET ASSETS WITH DONOR RESTRICTIONS, beginning of year		7_	 	 		7				7					 	 		<u> </u>	4,438				1,720		6,165	-	· ·	6,165
NET ASSETS WITH DONOR RESTRICTIONS, end of year	\$	7	\$ 	\$ 	\$	7	\$		\$	7	\$	<u> </u>	\$		\$ 	\$ 	\$	<u>-</u> \$	4,036	\$		\$	1,815	\$	5,858 \$	<u>-</u>	\$	5,858
CHANGE IN NET ASSETS (DEFICIT)	\$	15,674	\$ 850	\$ 392	\$	-,-	\$	9		16,925	\$	()	\$	(1)	\$ (362)	\$ 42	\$	- \$	(1,411)	\$	(42)	\$	747		15,144 \$		\$	15,144
NET ASSETS (DEFICIT), beginning of year NET ASSETS (DEFICIT), end of year	\$	45,540 61,214	\$ (12,607)	\$ (3,167)	\$	29,766 46,682	\$	(86) (77)		29,680 46,605	\$	(1,232)	\$	(1)	\$ 1,970 1,608	\$ (1,323)		107) 107) \$	34,193 32,782	\$	561 519		5,342 5,342		33,181 <b>\$</b>	(1,225) (1,225)	\$	66,812 81,956

#### Eskaton and Subsidiaries Consolidating Schedule – Cash Flows Year Ended December 31, 2023 (In Thousands)

		skaton erties Inc.	Eskaton Village Grass Valley	Eskaton Village Roseville	Eskaton Obligated Group Total	Eskaton Obligated Group Adjustments	Eskaton Obligated Group Combined	Eskaton Combined	California Healthcare Consultants	Eskaton Village Placerville	Eskaton Lodge Granite Bay	Eskaton FountainWood Lodge	The Reutlinger Community	Livable Design	Eskaton Foundation	Total	Eliminations	Consolidat	ated
CHANGE IN NET ASSETS (DEFICIT)	\$	15,674	\$ 850	\$ 392	\$ 16,916	\$ 9	\$ 16,925	\$ (754)	\$ (1)	\$ (362)	\$ 42	\$ -	\$ (1,411	) \$ (42)	\$ 747	\$ 15,144	\$ -	\$ 15	5,144
Adjustments to reconcile change in net assets (deficit)	Ψ	10,014	Ψ	Ψ 002	ψ 10,010	Ψ	ψ 10,020	ψ (104)	Ψ (1)	ψ (002)	Ψ 42	Ψ	ψ (1,411	) ψ (¬2)	Ψ /-//	ψ 10,144	•	ψ 10,	,,,,,,
to net cash provided by (used in) operating activities:																			
Depreciation		5,120	776	640	6,536	(9)	6,527	21	-	519	695	-	1,606	42	-	9,410	-	9	9,410
Amortization of deferred financing costs and premium		(48)	(61)	60	(49)	-	(49)	-	-	11	15	-	9	-	-	(14)	-		(14)
Amortization of CCRC entrance fees		(1,629)	-	-	(1,629)	-	(1,629)	-	-	-	-	-	(67	) -	-	(1,696)	-		1,696)
Net realized and unrealized gain on assets limited as to use		(147)	(35)	-	(182)	-	(182)	-	-	-	-	-	-	-	(194)	(376)	-		(376)
Net realized and unrealized gain on investments		(5,630)	-	-	(5,630)	-	(5,630)	-	-	-	-	-	(387	-	(396)	(6,413)	-		6,413)
Pension related changes other than net periodic pension cost		(732)	-	-	(732)	-	(732)	-	-	-	-	-	-	-	-	(732)	-		(732)
Change in fair value of derivative instruments		-	-	(92)		-	(92)	-	-	-	-	-	-	-	-	(92)	-		(92)
Transfers between related entities		194	(577)	-	(383)	-	(383)	-	-	308	713	-	-	-	(638)		-		
CCRC resales of nonrefundable contracts		1,070	-	-	1,070	-	1,070	-	-	-	-	-	-	-	-	1,070	-		1,070
CCRC sales of nonrefundable contracts		660	-	-	660	-	660	-	-	-	-	-	-	-	-	660	-		660
CCRC sales of refundable contracts		542	-	-	542	-	542	-	-	-	-	-	-	-	-	542	-		542
(Gain) loss on disposal of property and equipment		(26,113)	-	-	(26,113)	-	(26,113)	-	-	-	-	-	-	-	-	(26,113)	-	(26	6,113)
Change in operating assets and liabilities:		0.400	0.4	(400)	0.000		0.000	44	470	10	(00)		(000		4.4	4.504			4 504
Change in receivables		2,486 489	21	(138)	2,369	-	2,369	11	170	12	(20)	-	(992 67		44	1,594	-		1,594
Change in inventories			(1)	10	498	-	498	- (0)	-	(3)	(11)		13		- (0)	551	-		551 (159)
Change in deposits and prepaid expenses		(163) (3,785)	(10)	13	(160) (3,785)	-	(160) (3,785)	(6)	-	10	(3)	-		( · )	(9)	(159) (3,817)	-		(159) 3,817)
Change in other assets		(3,765)	(138)	(75)	, , ,	-	(3,765)	(15)	(12)	(92)	(128)	-	(32 (489		-	(3,868)	-		3,868)
Change in accounts payable		(2,925)	(130)	(107)		-		(15)	(12) 95	(92)	(126)	-	(374		(45)	(5,666)	-		(605)
Change in unfunded page abligation		(751)	-	(107)	(751)	-	(185) (751)	Ü	95	(110)	10	-	(374	-	(43)	(751)	-		(751)
Change in unfunded pension obligation Change in other liabilities		(409)	(2)	(19)		-	(430)	-	-	(5)	(2)	-	-	(3)	-	(440)	-		(440)
· · · · · · · · · · · · · · · · · · ·		(16,175)	823	684	(14.668)	· <del></del>	(14,668)	(737)	252	280	1.317	<del></del>	(2,057		(485)	(16,105)	<u>-</u>		6,105)
Net cash provided by (used in) operating activities		(10,173)	023	004	(14,000)	· <del></del>	(14,000)	(131)			1,317	· <del></del>	(2,037	(1)	(463)	(10,105)		(10	1, 103)
Purchases of assets limited as to use		(4,520)	(1,792)	-	(6,312)	-	(6,312)	-	-	-	-	-	-	-	(138)	(6,450)	_	(6	6,450)
Proceeds from sale of assets limited as to use		4,432	1,773	-	6,205	-	6,205	-	-	-	-	-	433	-	208	6,846	-		6,846
Purchase of investments		(6,314)	· -	-	(6,314)	-	(6,314)	-	-	-	-	-	(543	) -	(657)	(7,514)	-		7,514)
Proceeds from sale of investments		7,984	-	-	7,984	-	7,984	-	-	-	-	-	54	-	154	8,192	-	8	8,192
Expenditures for property and equipment		(5,386)	(429)	(345)	(6,160)	-	(6,160)	(53)	-	(186)	(444)	-	(443	) 1	-	(7,285)	-		7,285)
Proceeds from disposal of property and equipment		34,261	-	-	34,261	-	34,261	-	-	-	-	-	-	-	-	34,261	-	34	4,261
Net cash provided by (used in) investing activities		30,457	(448)	(345)	29,664	-	29,664	(53)	-	(186)	(444)	·	(499	) 1	(433)	28,050		28	8,050
		(0.4.4)			(0.4.4)		(0.1.1)									(0.4.1)			(0.4.1)
CCRC contracts refunded		(314)	-	-	(314)	-	(314)	-	-	-	-	-	-		-	(314)	-		(314)
Change in deposits on unoccupied units		(196)	(4)	-	(200)	-	(200)	-	-	- (000)	-	-	-	•	-	(194)	-		(194)
Principal payments on long-term debt		(6,475)	(823)	(1,097)		-	(8,395)	-	-	(209)	(277)	-	(297		-	(9,178)	-	(9	9,178)
Net change in due to/due from related entities		(5,332)	577	796	(3,959)		(3,959)	888	355	(199)	(737)	·	2,739		913	(0.000)			-
Net cash provided by (used in) financing activities		(12,317)	(250)	(301)	(12,868)	· <del></del>	(12,868)	888	355	(408)	(1,014)	· <del></del>	2,442	<u> </u>	913	(9,686)		(9	9,686)
NET INCREASE (DECREASE) IN CASH, CASH EQUIVALENTS, AND RESTRICTED CASH		1,965	125	38	2,128	_	2,128	98	607	(314)	(141)	_	(114	) -	(5)	2,259	_	2	2,259
		.,			_,		_,			()	()		(	,	(-)	_,			,
CASH, CASH EQUIVALENTS, AND RESTRICTED CASH,																			
beginning of year		8,927	504	1,751	11,182	<u> </u>	11,182	175	120	1,578	2,333		793		153	16,334		16	6,334
CASH, CASH EQUIVALENTS, AND RESTRICTED CASH,																			
end of year	\$	10,892	\$ 629	\$ 1,789	\$ 13,310	\$ -	\$ 13,310	\$ 273	\$ 727	\$ 1,264	\$ 2,192	\$ -	\$ 679	\$ -	\$ 148	\$ 18,593	\$ -	\$ 18,	8,593
ond of your	Ψ	10,032	Ψ 029	ψ 1,709	\$ 13,310	<u>-</u>	Ψ 13,310	Ψ 213	Ψ 121	Ψ 1,204	\$ 2,192	Ψ -	Ψ 079	= — -	Ψ 140	ψ 10,033		Ψ 10.	,,555
SUPPLEMENTAL DISCLOSURE Cash paid for interest	\$	2,794	\$ 950	\$ 764	\$ 4,508	\$ -	\$ 4,508	\$ -	\$ -	\$ 208	\$ 436	\$ -	\$ 184	\$ -	\$ -	\$ 5,336	\$ -	\$ 5,	5,336

# Eskaton and Subsidiaries Eskaton Properties, Inc. Consolidating Schedule – Balance Sheet December 31, 2023 (In Thousands)

	Hom	ne Office	Ce	on Care nter zanita	Eskaton Car Center Fair Oaks		Eskaton Care Center Greenhaven	Eskaton roe Lodge	aton Lodge neron Park	Eskaton ( River Lo		on Home Ithcare	iton Village rmichael	Elim	ninations	Pro	Eskaton operties, Inc.
ASSETS																	
CURRENT ASSETS																	
Cash and cash equivalents	\$	10,455	\$	(53)	\$ (6	88)	\$ 42	\$ 112	\$ 1	\$	1	\$ 1	\$ 2	\$	-	\$	10,493
Assets limited as to use,																	
required for current liabilities		78		-		-	-	-	-		82	-	252		-		412
Investments		50,571		-		-	-	-	-		-	-	5,582		-		56,153
Accounts receivable, net		-		580	56		598	11	2		68	230	1,573		-		3,624
Other receivables		3,686		72	7	<b>7</b> 2	129	4	-		-	-	636		-		4,599
Inventories		60		-		-	-	4	-		15	-	72		-		151
Deposits and prepaid expenses		736		18	•	16	84	9	6		11	10	261		-		1,151
Due from related parties		14,896				_		 			-	 	 -		-		14,896
Total current assets		80,482		617	58	32_	853	140	9		177	 241	8,378		-		91,479
ASSETS LIMITED AS TO USE, net of																	
amount required for current liabilities		1,023		_		_	_	_	_	1	,075	_	4,194		_		6,292
PROPERTY AND EQUIPMENT, net		1,059		_	2		_	2,995	1,970		,070 5,141	16	21,776		_		33,167
OTHER ASSETS		1,000			_			2,000	1,070	,	',	10	21,770				00,107
Due from liability insurer		7,088		-		_	_	_	_		_	_	_		_		7,088
Associate member/resident/patient deposits		, -		11		1	(1)	-	-		-	-	1,067		_		1,078
Funded pension obligation		1,435		-		-	-	-	-		-	-	-		-		1,435
Other		3,822		-		-	-	-	-		-	-	1,573		-		5,395
Due from related parties, net of current portion		3,147				_			_								3,147
Total other assets		15,492		11		1_	(1)						2,640		-		18,143
Total assets	\$	98,056	\$	628	\$ 79	93_	\$ 852	\$ 3,135	\$ 1,979	\$ 6	,393	\$ 257	\$ 36,988	\$	-	\$	149,081

## **Eskaton and Subsidiaries** Eskaton Properties, Inc. Consolidating Schedule – Balance Sheet (Continued) December 31, 2023 (In Thousands)

	Home Office	Eskaton Care Center Manzanita	Eskaton Care Center Fair Oaks	Eskaton Care Center Greenhaven	Eskaton Monroe Lodge	Eskaton Lodge Cameron Park	Eskaton Gold River Lodge	Eskaton Home Healthcare	Eskaton Village Carmichael	Eliminations	Eskaton Properties, Inc.
LIABILITIES AND NET ASSETS (DEFICIT)											
CURRENT LIABILITIES											
Current maturities of long-term debt	\$ 479	\$ -	\$ -	\$ -	\$ 44	\$ 92	\$ 479	\$ -	\$ 1,530	\$ -	\$ 2,624
Current portion of deferred revenue from											
unamortized CCRC entrance fees	-	-	-	-	-	-	-	-	1,347	-	1,347
Deposits on unoccupied CCRC units Accounts payable	- 563	3	(3)	33	- 46	- 13	- 62	- 5	507 1,532	-	507 2,254
Accounts payable Accrued liabilities:	303	3	(3)	33	40	13	02	5	1,552	-	2,204
Payroll and payroll taxes	569	13	426	286	32	10	15	212	277	_	1,840
Vacation	588	-	-	-	50	1	101	-	447	_	1,187
Current portion of self-insured											, -
workers' compensation	1,429	-	-	-	-	-	-	-	-	-	1,429
Self-insured employee health plan	2,530	-	-	-	-	-	-	-	-	-	2,530
Interest	58	-	-	-	3	6	59	-	179	-	305
Other	7,094	1,001	9	1	119	22	42	4	120	-	8,412
Due to related parties	174	2	8	3	1		2	2	4		196
Total current liabilities	13,484	1,019	440	323	295	144	760	223	5,943		22,631
OTHER LIABILITIES Self-insured workers' compensation,											
net of current portion	6,825	-	-	-	-	-	-	-	-	-	6,825
Unfunded pension obligation	1,268	-	-	-	-	-	-	-	-	-	1,268
Professional liability	1,651	64	89	104	-	-	-	-	-	-	1,908
Associate member/resident/patient deposits	-	11	1	(1)	-	-	-	-	1,067	-	1,078
Other									·		7
	9,744	75	90	103			7		1,067		11,086
LONG-TERM DEBT, net of current maturities	9,158	_	_	_	488	1,019	9,347	_	26,458	_	46,470
REFUNDABLE CCRC ENTRANCE FEES	-	_	_	-		-	-	_	298	_	298
DEFERRED REVENUE FROM UNAMORTIZED CCF	RC								200		200
ENTRANCE FEES, net of current portion	-	-	-	-	-	-	-	-	7,382	-	7,382
Total liabilities	32,386	1,094	530	426	783	1,163	10,114	223	41,148		87,867
Total habilities	02,000	1,004		420	100	1,100	10,114		41,140		07,007
NET ASSETS (DEFICIT)	05.070	(400)	202	400	0.050	040	(0.704)	0.4	(4.407)		04.007
Net assets (deficit) without donor restrictions Net assets with donor restrictions	65,670 -	(466)	263	426 -	2,352	816 -	(3,721)	34	(4,167) 7	-	61,207 7
Total net assets (deficit)	65,670	(466)	263	426	2,352	816	(3,721)	34	(4,160)		61,214
								-		•	
Total liabilities and net assets (deficit)	\$ 98,056	\$ 628	\$ 793	\$ 852	\$ 3,135	\$ 1,979	\$ 6,393	\$ 257	\$ 36,988	<u> </u>	\$ 149,081

#### **Eskaton and Subsidiaries**

## Eskaton Properties, Inc. Consolidating Schedule – Operations and Changes in Net Assets (Deficit) Year Ended December 31, 2023 (In Thousands)

	Home Office	Eskaton Care Center Manzanita	Eskaton Care Center Fair Oaks	Eskaton Care Center Greenhaven	Eskaton Monroe Lodge	Eskaton Lodge Cameron Park	Eskaton Gold River Lodge	Eskaton Home Healthcare	Eskaton Village Carmichael	Eliminations	Eskaton Properties, Inc.
NET ASSETS (DEFICIT) WITHOUT DONOR RESTRICTIONS Revenue, gains, and other support: Resident service revenue, including amortization of CCRC entrance fees	\$ -	\$ -	\$ -	\$ -	\$ 4,674	\$ 2,464	\$ 8,001	\$ -	\$ 36,852	\$ -	\$ 51,991
Other, net	11,689	<u> </u>	-	ψ - 	193	57	96	ψ - -	2,338	(3,418)	10,955
Total revenues, gains, and other support Expenses:	11,689				4,867	2,521	8,097		39,190	(3,418)	62,946
Salaries and wages	10,630	-	-	-	1,325	1,663	3,312	-	12,097	-	29,027
Employee benefits	(625)	-	-	-	372	514	968	-	3,359	-	4,588
Professional fees	3,271	-	-	-	3	305	405	-	199	-	4,183
Supplies	604	-	-	-	553	261	611	-	374	- (0.440)	2,403
Purchased services	2,933	-	-	-	581	406	870	-	7,731	(3,418)	9,103
Ancillary costs	-	-	-	-	-	16	22	-	699	-	737
Utilities	208	-	-	-	360	182 143	322	-	1,919	-	2,991
Insurance and other	964 290	-	-	-	218 415	143 253	294 628	-	1,556	-	3,175 4,505
Depreciation Interest and amortization	460	-	-	-	33	253 69	463	-	2,919 1,541	-	
interest and amortization	400				აა		403		1,541		2,566
Total operating expenses	18,735				3,860	3,812	7,895		32,394	(3,418)	63,278
Income (loss) from operations	(7,046)				1,007	(1,291)	202		6,796		(332)
Investment income	5,863	-	-	-	-	_	37	-	897	-	6,797
Other components of net periodic pension cost	(192)	-	-	-	-	-	-	-	-	-	(192)
Gain on disposal of property and equipment	-	-	-	-	-	-	-	-	28	-	28
Other	258										258
Total nonoperating revenue (expenses), net	5,929						37		925		6,891
Excess of revenues, gains, and other support over expenses	\$ (1,117)	\$ -	\$ -	\$ -	\$ 1,007	\$ (1,291)	\$ 239	\$ -	\$ 7,721	\$ -	\$ 6,559

#### **Eskaton and Subsidiaries**

# Eskaton Properties, Inc. Consolidating Schedule – Operations and Changes in Net Assets (Deficit) (Continued) Year Ended December 31, 2023 (In Thousands)

	Hor	me Office	(	aton Care Center anzanita	katon Care enter Fair Oaks	aton Care Center eenhaven	skaton roe Lodge	aton Lodge meron Park	aton Gold ver Lodge	aton Home ealthcare	aton Village armichael	Elim	ninations	Eskaton perties, Inc.
NET ASSETS WITHOUT DONOR RESTRICTIONS Excess (deficiency) of revenues, gains, and other support over expenses (page 49) Income (loss) from discontinued operations Pension related changes other than net	\$	(1,117) 906	\$	- 2,614	\$ - 3,059	\$ - 3,953	\$ 1,007	\$ (1,291) -	\$ 239 -	\$ - (1,955)	\$ 7,721 -	\$	-	\$ 6,559 8,577
periodic pension cost  Transfers between related entities		732 19,540		(5,378)	- (5,979)	- (5,291)	- (705)	 - 1,415	 - 401	- 1,382	- (5,579)		-	 732 (194)
Change in net assets (deficit) without donor restrictions		20,061		(2,764)	(2,920)	(1,338)	302	124	640	(573)	2,142		-	15,674
NET ASSETS (DEFICIT) WITHOUT DONOR RESTRICTIONS, beginning of year		45,609	,	2,298	3,183	1,764	2,050	692	(4,361)	607	(6,309)		_	 45,533
NET ASSETS (DEFICIT) WITHOUT DONOR RESTRICTIONS, end of year	\$	65,670	\$	(466)	\$ 263	\$ 426	\$ 2,352	\$ 816	\$ (3,721)	\$ 34	\$ (4,167)	\$		\$ 61,207
NET ASSETS WITH DONOR RESTRICTIONS Contributions	\$		\$		\$ <u>-</u>	\$ <u>-</u>	\$ 	\$ <u>-</u>	\$ 	\$ 	\$ 	\$	_	\$ 
Change in net assets with donor restrictions		-		-	-	-	-	-	-	-	-		-	-
NET ASSETS WITH DONOR RESTRICTIONS, beginning of year											7		_	 7
NET ASSETS WITH DONOR RESTRICTIONS, end of year	\$		\$	_	\$ 	\$ 	\$ 	\$ _	\$ _	\$ 	\$ 7	\$	-	\$ 7
CHANGE IN NET ASSETS (DEFICIT)	\$	20,061	\$	(2,764)	\$ (2,920)	\$ (1,338)	\$ 302	\$ 124	\$ 640	\$ (573)	\$ 2,142	\$	-	\$ 15,674
NET ASSETS (DEFICIT), beginning of year		45,609	,	2,298	 3,183	1,764	2,050	692	(4,361)	607	(6,302)		-	 45,540
NET ASSETS (DEFICIT), end of year	\$	65,670	\$	(466)	\$ 263	\$ 426	\$ 2,352	\$ 816	\$ (3,721)	\$ 34	\$ (4,160)	\$	-	\$ 61,214

# Eskaton and Subsidiaries Eskaton Properties, Inc. Consolidating Schedule – Cash Flows Year Ended December 31, 2023 (In Thousands)

	Home Office	Eskaton Care Center Manzanita	Eskaton Care Center Fair Oaks	Eskaton Care Center Greenhaven	Eskaton Monroe Lodge	Eskaton Lodge Cameron Park	Eskaton Gold River Lodge	Eskaton Home Healthcare	Eskaton Village Carmichael	Eliminations	Eskaton Properties, Inc.
CHANGE IN NET ASSETS (DEFICIT)	\$ 20,061	\$ (2,764)	\$ (2,920)	\$ (1,338)	\$ 302	\$ 124	\$ 640	\$ (573)	\$ 2,142	\$ -	\$ 15,674
Adjustments to reconcile change in net assets (deficit)	,	. ( , ,	. ( , ,	, , ,				. ,	,		
to net cash provided by (used in) operating activities:											
Depreciation	290	156	218	238	415	253	628	3	2,919	-	5,120
Amortization of deferred financing costs and premium	(29)	1	4	5	2	4	(32)	-	(3)	-	(48)
Amortization of CCRC entrance fees	-	-	-	-	-	-	-	-	(1,629)	-	(1,629)
Net realized and unrealized gain on assets limited as to use	(17)	-	-	-	-	-	(18)	-	(112)	-	(147)
Net realized and unrealized gain on investments	(5,075)	-	-	-	-	-	-	-	(555)	-	(5,630)
Pension related changes other than net periodic pension cost	(732)	<del>-</del>	<del>-</del>	<u>-</u>	_	-	-	-		-	(732)
Transfers between related entities	(19,540)	5,378	5,979	5,291	705	(1,415)	(401)	(1,382)	5,579	-	194
CCRC resales of nonrefundable contracts	-	-	-	-	-	-	-	-	1,070	-	1,070
CCRC sales of nonrefundable contracts	-	-	-	-	-	-	-	-	660	-	660
CCRC sales of refundable contracts	-	-	-	-	-	-	-	-	542	-	542
(Gain) loss on disposal of property and equipment	-	(6,549)	(9,848)	(9,688)	-	-	-	-	(28)	-	(26,113)
Change in operating assets and liabilities:	(0.074)		0.055	70.4			(0.1)	=00	(5.10)		0.400
Change in receivables	(2,274)	1,754	2,255	781	6	28	(21)	500	(543)	-	2,486
Change in inventories	318	51	19	45	/	6	(3)	9	37	-	489
Change in deposits and prepaid expenses	(512)	124	186	17	13	28	12	10	(41)	-	(163)
Change in other assets	(4,112)	(3)	5	45	- (000)	- (07)	(000)	- (45)	280	-	(3,785)
Change in accounts payable	(909)	(567)	(860)	(670)	(203)	(97)	(200)	(15)	596	-	(2,925)
Change in accrued liabilities	(99)	507	(187)	(328)	1	(89)	(116)	70	163	-	(78)
Change in unfunded pension obligation	(751)	-	-	-	- (4)	-	- (7)	-	(550)	-	(751)
Change in other liabilities	(61)	67	84	59	(1)	(4.450)	(7)	(4.070)	(550)		(409)
Net cash provided by (used in) operating activities	(13,442)	(1,845)	(5,065)	(5,543)	1,247	(1,158)	482	(1,378)	10,527		(16,175)
Purchases of assets limited as to use	(888)	_	-	-	-	-	(934)	-	(2,698)	-	(4,520)
Proceeds from sale of assets limited as to use	`877 <sup>°</sup>	-	_	_	_	-	922	-	2,633	_	4,432
Purchase of investments	(6,032)	-	_	-	_	-	-	_	(282)	-	(6,314)
Proceeds from sale of investments	7,831	-	_	_	_	-	-	-	`153 <sup>´</sup>	_	7,984
Expenditures for property and equipment	(297)	(698)	(336)	(115)	(498)	(166)	(440)	(4)	(2,832)	-	(5,386)
Proceeds from disposal of property and equipment	· -	8,317	12,958	12,958	` -	` -	· -	-	28	-	34,261
Net cash provided by (used in) investing activities	1,491	7,619	12,622	12,843	(498)	(166)	(452)	(4)	(2,998)	-	30,457
CCRC contracts refunded									(244)		(244)
	-	-	-	-	-	-	-	-	(314)	-	(314)
Change in deposits on unoccupied units Principal payments on long-term debt	(424)	(450)	(4.640)	- (4.060)	- (44)	(01)	(420)	-	(196)	-	(196)
Net change in due to/due from related entities	(434) 14,398	(450) (5,378)	(1,649) (5,977)	(1,968) (5,291)	(44) (705)	(91) 1,415	(428) 402	1,382	(1,411) (5,578)	-	(6,475) (5,332)
Net cash provided by (used in) financing activities	13,964	(5,828)	(7,626)	(7,259)	(749)	1,324	(26)	1,382	(7,499)		(12,317)
NET INCREASE (DECREASE) IN CASH, CASH EQUIVALENTS, AND RESTRICTED CASH	2,013	(54)	(69)	41	-	-	4	-	30	-	1,965
CASH, CASH EQUIVALENTS, AND RESTRICTED CASH, beginning of year	8,504	1	1	1	112	1	62	1	244		8,927
CASH, CASH EQUIVALENTS, AND RESTRICTED CASH, end of year	\$ 10,517	\$ (53)	\$ (68)	\$ 42	\$ 112	\$ 1	\$ 66	\$ 1	\$ 274	<u> </u>	\$ 10,892

# Eskaton and Subsidiaries Eskaton Consolidating Schedule – Balance Sheet December 31, 2023 (In Thousands)

	Parent		Adult Day Health Care		e Well At Home	Elimi	nations	skaton ombined
ASSETS								
CURRENT ASSETS  Cash and cash equivalents  Accounts receivable, net  Other receivables  Deposits and prepaid expenses	\$	47 - - -	\$	- - - -	\$ 226 53 2 10	\$	- - - -	\$ 273 53 2 10
Total current assets		47			291			338
PROPERTY AND EQUIPMENT, net OTHER ASSETS		1,263 1,284		<u>-</u>	67 -		<u>-</u>	1,330 1,284
		2,547			67			 2,614
Total assets	\$	2,594	\$		\$ 358	\$		\$ 2,952
LIABILITIES AND NET ASSETS (DEFICIT)								
CURRENT LIABILITIES Accounts payable Accrued liabilities:	\$	-	\$	(5)	\$ 3	\$	-	\$ (2)
Payroll and payroll taxes Vacation Due to related parties		7 5 2,415		- - 578	10 44 1,881		- - -	17 49 4,874
Total current liabilities		2,427		573	1,938			4,938
NET ASSETS (DEFICIT): Net assets (deficit) without donor restrictions		167		(573)	 (1,580)			 (1,986)
Total net assets (deficit)		167		(573)	(1,580)			(1,986)
Total liabilities and net assets (deficit)	\$	2,594	\$		\$ 358	\$		\$ 2,952

#### **Eskaton and Subsidiaries**

## Eskaton Consolidating Schedule – Operations and Changes in Net Assets (Deficit)

## (Deficit) Year Ended December 31, 2023 (In Thousands)

NET ASSETS (DEFICIT) WITHOUT DONOR RESTRICTIONS	Parent	Adult Day Health Care	Live Well At Home	Eliminations	Eskaton Combined
Revenue, gains, and other support:	•	•	<b>A</b> 707		<b>*</b> 707
Home based services Other, net	\$ - 1	\$ -	\$ 737	\$ -	\$ 737 1
	<del></del>				
Total revenues, gains, and other support	1		737		738
Expenses: Salaries and wages Employee benefits Supplies	277 95 12	- - -	571 172 3	- - -	848 267 15
Purchased services Utilities	22 2	-	158 4	-	180 6
Insurance and other Depreciation	73		82 21		155 21
Total operating expenses	481		1,011		1,492
CHANGE IN NET ASSETS WITHOUT DONOR RESTRICTIONS	(480)	-	(274)	-	(754)
NET ASSETS (DEFICIT) WITHOUT DONOR RESTRICTIONS, beginning of year	647	(573)	(1,306)		(1,232)
NET ASSETS (DEFICIT) WITHOUT DONOR RESTRICTIONS, end of year	\$ 167	\$ (573)	\$ (1,580)	\$ -	\$ (1,986)

### **Eskaton and Subsidiaries** Eskaton Consolidating Schedule – Cash Flows Year Ended December 31, 2023 (In Thousands)

	<u>F</u>	Parent	Adult Health	•	Well At ome	Eliminations		Eskaton Combined
CHANGE IN NET ASSETS (DEFICIT) Adjustments to reconcile change in net assets	\$	(480)	\$	-	\$ (274)	\$ -	\$	(754)
to net cash used in operating activities:  Depreciation		_		_	21	_		21
Change in operating assets and liabilities:						-		
Change in receivables Change in deposits and prepaid expenses		16		-	(5) (6)	-		11 (6)
Change in accounts payable		(3)		-	(12)	-		(15)
Change in accrued liabilities		(2)			<u>8</u>			6
Net cash used in operating activities		(469)			 (268)		- —	(737)
Expenditures for property and equipment		(53)			 			(53)
Net cash used in investing activities		(53)						(53)
Net change in due to/due from related entities		558			330			888
Net cash provided by financing activities		558			 330			888
NET INCREASE IN CASH, CASH EQUIVALENTS, AND RESTRICTED CASH CASH, CASH EQUIVALENTS, AND RESTRICTED CASH,		36		-	62	-		98
beginning of year		11			 164			175
CASH, CASH EQUIVALENTS, AND RESTRICTED CASH, end of year	\$	47	\$		\$ 226	\$ -	\$	273

## Eskaton and Subsidiaries Supplementary Information – Social Responsibility (Unaudited) Years Ended December 31, 2023 and 2022

Eskaton supports community charitable organizations, and other not-for-profit aging services organizations that provide services to older adults, through financial contributions to those organizations. In addition, Eskaton provides the following community service programs:

Resident Assistance Funds – Eskaton contributes funds to and solicits donations to various resident assistance funds that provide help to older adults who can no longer afford the monthly fees associated with their care and do not have sufficient family resources to cover the full cost of services. Residents are screened based on income and net assets and family resources and eligible residents are provided a monthly assistance stipend to supplement available income as necessary.

**Community Outreach (formerly Telephone Reassurance Program)** – Eskaton owns and operates a telephone reassurance/home visitor program. The program is provided primarily by volunteers, is free to clients, and includes daily telephone calls and/or weekly home visits to isolated older adults.

**Scholarship Commitments** – During 2021, Eskaton committed \$250,000 of scholarship funds to local colleges and universities to help develop a diverse workforce in the aging services industry. These scholarships are intended to help support and promote future leaders who are majoring in gerontology and nursing programs. These commitments will be paid over five years, including \$25,000 paid in 2023.

**Social Responsibility Costs** – The Organization considers the actual costs of charitable community organizations and aging services organization sponsorships, and actual costs, net of any reimbursement, of providing community service programs, to be social responsibility. The level of social responsibility provided for the years ended December 31 is measured as follows (dollar amounts in thousands):

	 2023	2022
Community sponsorships	\$ 67	\$ 68
Aging services sponsorships	13	95
Resident Assistance Funds	877	232
Community outreach	 482	485
Total	\$ 1,439	\$ 880
Community service program operating statistics:		
Resident Assistance Funds:		
Months of assistance	137	48
Residents assisted	15	7
Community outreach		
Telephone calls	51,744	50,291
Home visits	-	474

# PART 5 LIQUID RESERVES





Report of Independent Auditors and Continuing Care Liquid Reserve Schedules

## Eskaton, Eskaton Village Carmichael, and The Reutlinger Community

December 31, 2023



### **Table of Contents**

	Page
Report of Independent Auditors	1
Continuing Care Liquid Reserve Schedules	
Form 5-1	5
Form 5-2	6
Form 5-3	7
Form 5-4	8
Form 5-5	10
Notes to Continuing Care Liquid Reserve Schedules	11
Supplementary Schedules	
Statement of Cash Flows – Direct Method	13
Supplementary Form 5-1 – Reconciliation to Audit Report	15
Supplementary Form 5-4 – Reconciliation to Audit Report	16
Supplementary Form 5-5 – Description of Reserves Under SB 1212	18
Supplementary Form 5-5 – ALATU – Composition of Assets	19



#### **Report of Independent Auditors**

To the Board of Directors
Eskaton, Eskaton Village Carmichael, and The Reutlinger Community

#### **Report on the Audit of the Financial Statements**

#### **Opinion**

We have audited the accompanying financial statements of Eskaton, Eskaton Village Carmichael, and The Reutlinger Community, which comprise the continuing care liquid reserve schedules, Form 5-1 through Form 5-5, as of and for the year ended December 31, 2023.

In our opinion, the financial statements referred to above present fairly, in all material respects, the continuing care liquid reserves of Eskaton, Eskaton Village Carmichael, and The Reutlinger Community as of and for the year ended December 31, 2023, in conformity with the liquid reserve requirements of California Health and Safety Code Section 1792.

#### **Basis for Opinion**

We conducted our audit in accordance with auditing standards generally accepted in the United States of America (GAAS). Our responsibilities under those standards are further described in the Auditor's Responsibilities for the Audit of the Financial Statements section of our report. We are required to be independent of Eskaton, Eskaton Village Carmichael, and The Reutlinger Community and to meet our other ethical responsibilities, in accordance with the relevant ethical requirements relating to our audit. We believe that the audit evidence we have obtained is sufficient and appropriate to provide a basis for our audit opinion.

#### Basis of Accounting

We draw attention to the basis of accounting used to prepare the financial statements. The financial statements are prepared by Eskaton, Eskaton Village Carmichael, and The Reutlinger Community on the basis of the liquid reserve requirements of California Health and Safety Code Section 1792, which is a basis of accounting other than accounting principles generally accepted in the United States of America, to meet the requirements of California Health and Safety Code Section 1792. Our opinion is not modified with respect to this matter.

#### Responsibilities of Management for the Financial Statements

Management is responsible for the preparation and fair presentation of these financial statements in accordance with the liquid reserve requirements of California Health and Safety Code Section 1792, and for the design, implementation, and maintenance of internal control relevant to the preparation and fair presentation of financial statements that are free from material misstatement, whether due to fraud or error.

#### Auditor's Responsibilities for the Audit of the Financial Statements

Our objectives are to obtain reasonable assurance about whether the financial statements as a whole are free from material misstatement, whether due to fraud or error, and to issue an auditor's report that includes our opinion. Reasonable assurance is a high level of assurance but is not absolute assurance and therefore is not a guarantee that an audit conducted in accordance with GAAS will always detect a material misstatement when it exists. The risk of not detecting a material misstatement resulting from fraud is higher than one resulting from error, as fraud may include collusion, forgery, intentional omissions, misrepresentations, or the override of internal control. Misstatements are considered material if there is a substantial likelihood that, individually or in the aggregate, they would influence the judgment made by a reasonable user based on the financial statements.

In performing an audit in accordance with GAAS, we:

- Exercise professional judgment and maintain professional skepticism throughout the audit.
- Identify and assess the risks of material misstatement of the financial statements, whether due to
  fraud or error, and design and perform audit procedures responsive to those risks. Such
  procedures include examining, on a test basis, evidence regarding the amounts and disclosures
  in the financial statements.
- Obtain an understanding of internal control relevant to the audit in order to design audit
  procedures that are appropriate in the circumstances, but not for purpose of expressing an
  opinion on the effectiveness of Eskaton, Eskaton Village Carmichael, and The Reutlinger
  Community's internal control. Accordingly, no such opinion is expressed.
- Evaluate the appropriateness of accounting policies used and the reasonableness of significant accounting estimates made by management, as well as evaluate the overall presentation of the financial statements.
- Conclude whether, in our judgment, there are conditions or events, considered in the aggregate, that raise substantial doubt about Eskaton, Eskaton Village Carmichael, and The Reutlinger Community's ability to continue as a going concern for a reasonable period of time.

We are required to communicate with those charged with governance regarding, among other matters, the planned scope and timing of the audit, significant audit findings, and certain internal control--related matters that we identified during the audit.

#### Other Matter

Our audit was conducted for the purpose of forming an opinion on the financial statements, as a whole. The accompanying Statement of Cash Flows – Direct Method; Supplementary Form 5-1 – Reconciliation to Audit Report; Supplementary Form 5-4 – Reconciliation to Audit Report; Supplementary Form 5-5 – Description of Reserves Under SB 1212; and Supplementary Form 5-5 – ALATU – Composition of Assets, presented as supplementary schedules, are presented for the purpose of additional analysis and are not a required part of the financial statements. Such information is the responsibility of management and was derived from and relates directly to the underlying accounting and other records used to prepare the financial statements. The information has been subjected to the auditing procedures applied in the audit of financial statements, and certain additional procedures, including comparing and reconciling such information directly to the underlying accounting and other records used to prepare the financial statements, or to the financial statements themselves, and other additional procedures in accordance with auditing standards generally accepted in the United States of America. In our opinion, the information is fairly stated in all material respects in relation to the financial statements, taken as a whole.


#### Restriction on Use

Our report is intended solely for the information and use of the Board of Directors and management of Eskaton, Eskaton Village Carmichael, and The Reutlinger Community and the California Department of Social Services, and is not intended to be, and should not be, used by anyone other than these specified parties.

San Francisco, California

Moss Adams IIP

April 19, 2024



#### **Long-Term Debt Incurred in Prior Fiscal Year**

FORM 5-1: LONG-TERM DEBT INCURRED IN PRIOR FISCAL YEAR (INCLUDING BALLOON DEBT)

	(a)	(b)	(c)	(d)	(e)
Long-Term Debt		Principal Paid During Fiscal	Interest Paid During	Credit Enhancement Premiums	Total Paid
Obligation	Date Incurred	Year	Fiscal Year	Paid in Fiscal Year	(columns(b)+(c)+(d))
1	5/22/2012	\$ 1,225,000	\$ 1,410,000	ı	\$ 2,635,000
2	6/6/2013	1,660,000	1,915,000	•	3,575,000
3	12/1/2010	297,000	184,000	-	481,000
4	8/31/2022	1,690,000	1,183,000	•	2,873,000
5					
6					
7					
8					
	TOTAL:	\$ 4,872,000	\$ 4,692,000	-	\$ 9,564,000

**NOTE:** For column (b), do not include voluntary payments made to pay down principal.

PROVIDER: Eskaton	
-------------------	--

#### **Long-Term Debt Incurred During Fiscal Year**

#### FORM 5-2: LONG-TERM DEBT INCURRED DURING FISCAL YEAR (INCLUDING BALLOON DEBT)

Long-Term Debt Obligation	(a)  Date Incurred	(b)  Total Interest Paid  During Fiscal Year	(c) Amount of Most Recent Payment on the Debt	(d) Number of Payments over Next 12 Months	(e) Reserve Requirement (see instruction 5) (columns (c) x (d))
1	-	\$ -	\$ -	-	\$ -
2		<u> </u>	<u> </u>		<u> </u>
3					
4					
5					
6					
7					
8					
	TOTAL:	\$ -	\$ -	-	\$ -

#### **Calculation of Long-Term Debt Reserve Amount**

#### FORM 5-3: CALCULATION OF LONG-TERM DEBT RESERVE AMOUNT

Line		TOTAL
1	Total from Form 5-1 bottom of Column (e)	\$ 9,564,000
2	Total from Form 5-2 bottom of Column (e)	\$ 
3	Facility leasehold or rental payment paid by provider during fiscal year (including related payments such as lease insurance)	\$ 
4	TOTAL AMOUNT REQUIRED FOR LONG-TERM DEBT RESERVE:	\$ 9,564,000

PROVIDER: Eskaton

#### **Calculation of Net Operating Expenses**

#### FORM 5-4: CALCULATION OF NET OPERATING EXPENSES

Line			Amounts		TOTAL
1		Total operating expenses from financial statements		\$	32,394,000
2		Deductions:			
	a.	Interest paid on long-term debt (see instructions)	\$ 1,539,000	-	
	b.	Credit enhancement premiums paid for long-term debt (see instructions)	\$ -	-	
	C.	Depreciation	\$ 2,919,000	-	
	d.	Amortization	\$ (3,000)	-	
	e.	Revenues received during the fiscal year for services to persons who did not have a continuing care contract	\$ 11,815,000	-	
	f.	Extraordinary expenses approved by the Department	\$ -	-	
3		Total Deductions		\$	16,270,000
4		Net Operating Expenses		\$	16,124,000
5		Divide Line 4 by 365 and enter the result.		\$	44,175
6		<b>Multiply Line 5 by 75 and enter the result.</b> This is the provider's operating expense reserve amount.		\$	3,313,000
PROVIDER:		Eskaton		_	
COMMUNITY:		Eskaton Village Carmichael		_	

#### **Calculation of Net Operating Expenses (Continued)**

#### FORM 5-4: CALCULATION OF NET OPERATING EXPENSES

Line		Amounts		TOTAL
1	Total operating expenses from financial statements		\$	23,003,000
2	Deductions:			
a.	Interest paid on long-term debt (see instructions)	\$ 184,000	_	
b.	Credit enhancement premiums paid for long-term debt (see instructions)	\$ -	_	
C.	Depreciation	\$ 1,606,000	-	
d.	Amortization	\$ 9,000	_	
e.	Revenues received during the fiscal year for services to persons who did not have a continuing care contract	\$ 7,660,000	-	
f.	Extraordinary expenses approved by the Department	\$ -	-	
3	Total Deductions		\$	9,459,000
4	Net Operating Expenses		\$	13,544,000
5	Divide Line 4 by 365 and enter the result.		\$	37,107
6	<b>Multiply Line 5 by 75 and enter the result.</b> This is the provider's operating expense reserve amount.		\$	2,783,000
PROVIDER:	Eskaton		_	
COMMUNITY:	The Reutlinger Community		_	

#### **Annual Reserve Certification**

#### FORM 5-5: ANNUAL RESERVE CERTIFICATION

Provider Name:

Eskaton

Fiscal Year Ended:

December 31, 2023

We have reviewed our debt service reserve and operating expense reserve requirements as of, and for the period ended December 31, 2023, and are in compliance with those requirements.

Our liquid reserve requirements, computed using the audited financial statements for the fiscal year are as follows:

		Amount
[1]	Debt Service Reserve Amount	\$ 9,564,000
[2]	Operating Expense Reserve Amount	\$ 6,096,000
[3]	Total Liquid Reserve Amount:	\$ 15,660,000

Qualifying assets sufficient to fulfill the operating reserve and debt service requirements, based on market value at end of fiscal year where applicable, are held as follows:

	Qualifying Asset Descri	ption	Debt Service	e Reserve		O	perating Reserve
[4]	Cash and Cash Equivalents		\$			\$	18,429,000
[5]	Investment Securities		\$			\$	3,148,000
[6]	Equity Securities		\$	1,000,000		\$	48,170,000
[7]	Unused/Available Lines of Cred	it	\$	-		\$	_
[8]	Unused/Available Letters of Cre	dit	\$	_		\$	-
[9]	Debt Service Reserve		\$	8,928,000			(not applicable)
[10]	Other: Qualifying assets used in these	reserves are	\$ e described as	follows:		\$	-
	Total Amount of Qualifying A						
	Listed for Reserve Obligation	: [11]	\$	9,928,000	[12]	_\$_	69,747,000
	Reserve Obligation Amount:	[13]	\$	9,564,000	[14]	_\$_	6,096,000
	Surplus/(Deficiency):	[15]	\$	364,000	[16]		63,651,000

Date:

April 19, 2024

(Authorized Representative

Chief Financial Officer

(Title)

Signature:


# Eskaton, Eskaton Village Carmichael, and The Reutlinger Community Notes to Continuing Care Liquid Reserve Schedules December 31, 2023

#### Note 1 - Basis of Accounting

The accompanying reserve reports have been prepared in accordance with the provisions of Health and Safety Code Section 1792 administered by the State of California Department of Social Services and are not intended to be a complete presentation of Eskaton's, Eskaton Village Carmichael's, and The Reutlinger Community's assets, liabilities, revenues, and expenses. Where not otherwise stated, the accompanying reserve reports include Eskaton, The Reutlinger Community, and the Obligated Group members of Home Office, Eskaton Care Center Manzanita, Eskaton Care Center Fair Oaks, Eskaton Care Center Greenhaven, Eskaton Monroe Lodge, Eskaton Lodge Cameron Park, Eskaton Gold River Lodge, Eskaton Home Healthcare, Eskaton Village Carmichael, Eskaton Village Grass Valley, and Eskaton Village Roseville.

#### Note 2 - Long-Term Debt

In accordance with the Health and Safety Code Section 1792, Eskaton has excluded \$3,820,000 of long-term debt repayments made during the year ended December 31, 2023, from Form 5-1 as they were voluntary repayments to pay down principal.



# Eskaton, Eskaton Village Carmichael, and The Reutlinger Community Statement of Cash Flows – Direct Method December 31, 2023

Cash flows from op	erating activities:	
	rom ILU contract residents	\$ 24,065,000
_	rom ALU contract residents	1,082,000
	om SNF contract residents	1,202,000
_	rom noncontract residents	10,804,000
	om other revenue	1,980,000
	rom investment income	202,000
Cash paid for int		(1,539,000)
•		· ·
Cash paid for ou	her operating expenses	(27,269,000)
Net cash pro	vided by operating activities	10,527,000
Cash flows from inv	resting activities:	
Purchases of as	sets limited as to use	(2,698,000)
Proceeds from s	ale of assets limited as to use	2,633,000
Purchases of inv	vestments	(282,000)
Proceeds from s	ale of investments	153,000
Expenditures for	capital maintenance	(2,832,000)
-	lisposal of property and equipment	28,000
Net cash use	d in investing activities	(2,998,000)
Cash flows from fina	ancing activities:	
CCRC contracts	refunded	(314,000)
Change in depos	sits on unoccupied CCRC units	(196,000)
	nts on long-term debt	(1,411,000)
	rom related party - current year cash flow	(5,578,000)
Net cash use	d in financing activities	(7,499,000)
Net change i	n cash	30,000
Cash, cash equivale	ents, and restricted cash at December 31, 2022	244,000
Cash, cash equivale	ents, and restricted cash at December 31, 2023	\$ 274,000
PROVIDER:	Eskaton	
COMMUNITY:	Eskaton Village Carmichael	

#### Eskaton, Eskaton Village Carmichael, and The Reutlinger Community Statement of Cash Flows – Direct Method (Continued) December 31, 2023

Cash flows from operating activities:		
Cash received from ILU contract residents	\$	-
Cash received from ALU contract residents		8,728,000
Cash received from SNF contract residents		1,234,000
Cash received from noncontract residents		7,423,000
Cash received from other revenue		2,644,000
Cash received from investment income		85,000
Cash paid for interest		(184,000)
Cash paid for other operating expenses	(;	21,987,000)
Net cash used in operating activities		(2,057,000)
Cash flows from investing activities:		
Proceeds from sale of assets limited as to use		433,000
Purchases of investments		(543,000)
Proceeds from sale of investments		54,000
Expenditures for capital maintenance		(443,000)
Net cash used in investing activities		(499,000)
Cash flows from financing activities:		
Principal payments on long-term debt		(297,000)
Change in due from related party - current year cash flow		2,739,000
Net cash provided by financing activities		2,442,000
		(444.000)
Net change in cash		(114,000)
Cash, cash equivalents, and restricted cash at December 31, 2022	_	793,000
Cash, cash equivalents, and restricted cash at December 31, 2023	\$	679,000
	<u> </u>	3.3,000
PROVIDER: Eskaton		
COMMUNITY: The Reutlinger Community		
The readinger community		

#### Eskaton, Eskaton Village Carmichael, and The Reutlinger Community Supplementary Form 5-1 – Reconciliation to Audit Report December 31, 2023

Cash payments for interest - Obligated Group (per consolidated financial statements)	\$ 4,508,000
Cash payments for interest - The Reutlinger Community (per consolidated financial statements)	184,000
Cash paid for interest	\$ 4,692,000
Cash payments for principal - Obligated Group (per consolidated financial statements)	\$ 8,395,000
Cash payments for principal - The Reutlinger Community (per consolidated financial statements)	297,000
Less: Voluntary cash payments for principal for 2022 Bonds	 (3,820,000)
Cash paid for principal	\$ 4,872,000

# Eskaton, Eskaton Village Carmichael, and The Reutlinger Community Supplementary Form 5-4 – Reconciliation to Audit Report December 31, 2023

Cash received from noncontract residents (per Statement of Cash Flows - Direct Method)	\$ 10,804,000
Cash received from other revenue (per Statement of Cash Flows - Direct Method)	1,980,000
Less: Cash receipts from Contributions	(969,000)
Reimbursements for services to persons who did not have a CCRC contract	\$ 11,815,000
Independent living reimbursements for services to noncontract residents Assisted living reimbursements for services to noncontract residents Skilled nursing reimbursements for services to noncontract residents Reimbursements for nonresident services	\$ 506,000 3,980,000 6,318,000 1,011,000
Reimbursements for services to persons who did not have a CCRC contract	\$ 11,815,000

PROVIDER: Eskaton
COMMUNITY: Eskaton Village Carmichael

#### **Eskaton, Eskaton Village Carmichael, and The Reutlinger Community** Supplementary Form 5-4 – Reconciliation to Audit Report (Continued) **December 31, 2023**

Cash received from noncontract residents (per Statement of Cash Flows - Direct Method)	\$ 7,423,000
Cash received from other revenue (per Statement of Cash Flows - Direct Method)	2,644,000
Less: Cash receipts from contributions	(2,407,000)
Reimbursements for services to persons who did not have a CCRC contract	\$ 7,660,000
Assisted living reimbursements for services to noncontract residents Skilled nursing reimbursements for services to noncontract residents Reimbursements for nonresident services	\$ 122,000 7,301,000 237,000
Reimbursements for services to persons who did not have a CCRC contract	\$ 7,660,000

PROVIDER:

COMMUNITY:

Eskaton
The Reutlinger Community

# Eskaton, Eskaton Village Carmichael, and The Reutlinger Community Supplementary Form 5-5 – Description of Reserves Under SB 1212 December 31, 2023

Financial Statements and Footnote Description		Eskaton	Obl	igated Group		Reutlinger ommunity	Total	Qualifying Asset Description (Form 5-5)
Cash and cash equivalents Investments - cash and short-term investments	\$	273,000	\$	12,785,000 4,711,000	\$	660,000	\$ 13,718,000 4,711,000	[4] Cash and cash equivalents [4] Cash and cash equivalents
Investments - U.S. Treasury notes, government securities, and other corporate debt securities		-		3,148,000		-	3,148,000	Investment securities
Investments - equity securities and mutual funds				47,294,000		876,000	 48,170,000	[6] Equity securities
Total cash and cash equivalents, investment securities, equity securities and mutual funds	\$	273,000	\$	67,938,000	\$	1,536,000	\$ 69,747,000	Operating Reserve
Investments - equity securities and mutual funds Assets limited as to use - cash and short-term investments	\$	-	\$	1,000,000 526,000	\$	-	\$ 1,000,000 526,000	<ul><li>[6] Equity securities</li><li>[9] Debt service reserve</li></ul>
Assets limited as to use - U.S. Treasury notes, government securities, and other corporate debt securities				8,402,000			 8,402,000	[9] Debt service reserve
Total cash and cash equivalents, equity securities, and assets limited as to use - debt service reserve	\$	<u>-</u>	\$	9,928,000	\$		\$ 9,928,000	Debt Service Reserve
Total	\$	273,000	\$	77,866,000	\$	1,536,000	\$ 79,675,000	
Reconciliation to Audited Financial Statements		Eskaton	Obl	igated Group		Reutlinger ommunity	 Total	
Reconciliation to Audited Financial Statements  Cash and cash equivalents Assets limited as to use, required for current liabilities Assets limited as to use, net of amount required for current liabilities Investments, current	\$	273,000 - - -	<u>Obl</u>	12,785,000 569,000 8,358,000 56,153,000		-	\$ Total 13,718,000 569,000 8,358,000 57,029,000	
Cash and cash equivalents Assets limited as to use, required for current liabilities Assets limited as to use, net of amount required for current liabilities	\$			12,785,000 569,000 8,358,000	<u>C</u>	660,000 - -	\$ 13,718,000 569,000 8,358,000	
Cash and cash equivalents Assets limited as to use, required for current liabilities Assets limited as to use, net of amount required for current liabilities	\$ \$	273,000 - - -	\$	12,785,000 569,000 8,358,000 56,153,000	\$	660,000 - - 876,000	 13,718,000 569,000 8,358,000 57,029,000	
Cash and cash equivalents Assets limited as to use, required for current liabilities Assets limited as to use, net of amount required for current liabilities Investments, current  Total amount of qualifying assets as filed for operating reserve	\$	273,000 - - - - 273,000	\$	12,785,000 569,000 8,358,000 56,153,000 77,865,000	\$ \$	660,000 - - 876,000 1,536,000	\$ 13,718,000 569,000 8,358,000 57,029,000 79,674,000	
Cash and cash equivalents Assets limited as to use, required for current liabilities Assets limited as to use, net of amount required for current liabilities Investments, current  Total amount of qualifying assets as filed for operating reserve	\$ \$ \$ Esi	273,000 - - - - 273,000 273,000	\$ \$ \$ Th	12,785,000 569,000 8,358,000 56,153,000 77,865,000 67,938,000 9,928,000	\$ \$	660,000 - - 876,000 1,536,000 - -	\$ 13,718,000 569,000 8,358,000 57,029,000 79,674,000 69,747,000 9,928,000	
Cash and cash equivalents Assets limited as to use, required for current liabilities Assets limited as to use, net of amount required for current liabilities Investments, current  Total amount of qualifying assets as filed for operating reserve Total amount of qualifying assets as filed for debt service reserve	\$ \$ \$ Esi	273,000 - - - 273,000 273,000 - 273,000 katon Village	\$ \$ \$ Th	12,785,000 569,000 8,358,000 56,153,000 77,865,000 67,938,000 9,928,000 77,866,000 e Reutlinger	\$ \$	660,000 - - 876,000 1,536,000 - -	\$ 13,718,000 569,000 8,358,000 57,029,000 79,674,000 69,747,000 9,928,000	
Cash and cash equivalents Assets limited as to use, required for current liabilities Assets limited as to use, net of amount required for current liabilities Investments, current  Total amount of qualifying assets as filed for operating reserve Total amount of qualifying assets as filed for debt service reserve	\$ \$ Esl	273,000 273,000 273,000 - 273,000 katon Village	\$ \$ \$	12,785,000 569,000 8,358,000 56,153,000 77,865,000 67,938,000 9,928,000 77,866,000 e Reutlinger	\$ \$	660,000 - - 876,000 1,536,000 - -	\$ 13,718,000 569,000 8,358,000 57,029,000 79,674,000 69,747,000 9,928,000	

#### Eskaton, Eskaton Village Carmichael, and The Reutlinger Community Supplementary Form 5-5 – ALATU – Composition of Assets December 31, 2023

				U.	S. Treasury
				G	Notes, overnment
				_	curities, and
	Total	Cash and ST Investments		Other Corporate  Debt Securities	
2012 Bonds	\$ 4,445,948	\$	272,240	\$	4,173,708
2013 Bonds	4,481,131		253,507		4,227,624
EVP FHA Loan	512,474		512,474		-
ELGB FHA Loan	784,822		784,822		-
TOTAL DEBT SERVICE RESERVE	\$ 10,224,375	\$	1,823,043	\$	8,401,332

PROVIDER: Eskaton



# PART 6 CONTINUING CARE RETIREMENT COMMUNITY DISCLOSURE STATEMENT

# CONTINUING CARE RETIREMENT COMMUNITY DISCLOSURE STATEMENT

					Date Prepai	red: 4/19/2024	
Facility Name: Eskato	on Village Carmich	nael			,		
Address: 3939 Walnut	Avenue	Zip Coc	le: 95608		Pho	one:916-974-2000	
Provider Name:							
Eskaton							
Facility Operator:Eska	ton Properties, In	<u></u>					
Religious Affiliation: N/	A				,		
Year Opened: 1992	of Acres:37	Miles to	Shopping Ce	enter:1	Mile	es to Hospital:4	
☑ Single Story	<b>⊉</b> Multi-Story	☐ Other					
Number of Units: 388	3						
Residential Living	Number of U	Jnits	Health Ca	are	Nu	mber of Units	
Apartments – Studio:	0		Assisted L	iving:	38		
Apartments – 1 Bdrm:	85		Skilled Nu	rsing:	35		
Apartments – 2 Bdrm:	116		Special Ca	are:	20		
Cottages/Houses:	94		Description	n:	Memory C	Care Units	
RLU Occupancy (%) at Year End: 96.9%  Type of Ownership: ☑ Not for Profit							
Form of Contact: (Check all that apply)	☑ Continuing Car ☐ Assignment of		□ Life Care ☑ Equity		trance Fee mbership	<ul><li>☑ Fee for Service</li><li>☑ Rental</li></ul>	
Refund Provisions: (Check all that apply)	□ Refundable ☑ Repayable		<b>2</b> 90% □ 75%		% ner: Fully a	mortized	
Range of Entrance F	ees: \$ <u>80,000</u>		- \$ <u>500,0</u>	000			
Long-Term Care Insu	rance Required?	? □ Ye	s 🗹 No				
Health Care Benefits	Included in Con	tract: <u>P</u> ı	riority access	to ALL	J, SNF & M	ICU	
Entry Requirements:	Min Age: <u>62</u>	Prior	Profession: 1	N/A	Ot	her:_N/A	
Resident Representa (briefly describe	tive(s) to, and Reprovider's compl			-	Board:		
Please see attached	disclosure worksh	neet.					

LIC 9273 (5/22) Page 1 of 5

All providers are required by Health and Safety Code section 1789.1 to provide this report to prospective residents before executing a deposit agreement or continuing care contract or receiving any payment. Many communities are part of multi-facility operations which may influence financial reporting. Consumers are encouraged to ask questions of the continuing care retirement community that they are considering and to seek advice from professional advisors.

#### Facility Services and Amenities

Common Area Amenities	Available	Fee for Service	Services Available	Included in Fee	For Extra Charge
Beauty/Barber Shop		<b>2</b>	Housekeeping ( <u>4</u> Times/	<b>2</b>	
Billiard Room			Month at \$each)		
Bowling Green			Meals (3_/Day)	<b>2</b>	
Card Rooms			Special Diets Available	2	
Chapel			opeolar Brete / trainable	_	_
Coffee Shop	$\square$	$\blacksquare$	24-Hour Emergency Response	<b></b>	
Craft Rooms				Ø	
Exercise Room			Activities Program	Z	
Golf Course Access			All Utilities Except Phone		
Library			Apartment Maintenance	<b>2</b>	
Putting Green			Cable TV	$\square$	
Shuffleboard			Linens Furnished		
Spa	$\blacksquare$		Linens Laundered	$\blacksquare$	
Swimming Pool –			Medication Management		∡
Indoor			Nursing/Wellness Clinic	∡	
Swimming Pool –			Personal Home Care		<b></b> ✓
Outdoor	_	_	Transportation – Personal		<b>4</b>
Tennis Court			Transportation – Prearranged	<b>2</b>	
Workshop			Other: 24 hour security	_	
•	_	_		_	
Other: <u>Garden Area</u>	<b>4</b>				

LIC 9273 (5/22) Page 2 of 5

OTHER CCRCs	LOCATION (City, State)	PHONE (with area code)
The Reutlinger Community	Danville, CA	925-648-2800
MULTI-LEVEL RETIREMENT COMMUNITIES	LOCATION (City, State)	PHONE (with area code)
Eskaton Village Grass Valley	Grass Valley, CA	530-273-1778
Eskaton Village Roseville	Roseville, CA	916-789-7831
Eskaton Village Placerville	Placerville, CA	530-295-3400
Eskaton Granite Bay	Granite Bay, CA	916-789-0326
INDEPENDENT LIVING	LOCATION (City, State)	PHONE (with area code)
Eskaton Land Park	Sacramento, CA	916-441-1015
FREE-STANDING ASSISTED LIVING	LOCATION (City, State)	PHONE (with area code)
Eskaton Gold River	Gold River, CA	916-852-7900
FREE-STANDING SKILLED NURSING	LOCATION (City, State)	PHONE (with area code)

LOCATION (City, State)

**NOTE:** PLEASE INDICATE IF THE FACILITY IS A LIFE CARE FACILITY.

**SUBSIDIZED SENIOR HOUSING** 

PHONE (with area code)

Provider Name: Eskaton (Eskaton Village Carmichael)								
Income and Expenses [Year]	2020	2021	2022	2023				
Income from Ongoing Operations Operating Income (Excluding amortization of entrance fee income)	142,630	148,382	153,525	122,363				
Less Operating Expenses (Excluding depreciation, amortization, and interest)	146,460	150,848	155,738	115,537				
Net Income From Operations	(3,830)	(2,466)	(2,213)	6,826				
Less Interest Expense	(5,424)	(4,913)	(5,029)	(5,179)				
Plus Contributions	4,043	562	734	3,589				
Plus Non-Operating Income (Expenses) (Excluding extraordinary items)	10,313	15,254	(13,369)	7,991				
Net Income (Loss) Before Entrance Fees, Depreciation And Amortization	5,102	8,437	(19,877)	13,227				
Net Cash Flow From Entrance Fees (Total Deposits Less Refunds)	1,762	1,300	3,541	1,958				

**Description of Secured Debt** (as of most recent fiscal year end)

Lender	Outstanding Balance	Interest Rate	Date of Origination	Date of Maturity	Amortization Period
2022 Bonds	\$17,936,424	Variable	Aug-2022	2029	15 years
2013 Bonds	\$36,590,000	2-5.00%	Jun-2013	2035	22 years
2012 Bonds	\$25,590,000	2-5.25%	May-2012	2034	22 years
First Republic Bank	\$4,556,142	3.85%	Dec-2010	2035	25 years

Financial Ratios (see last page for ratio formulas)

Financial Ratios [Year]	CCAC Medians 50th Percentile (optional)	2021	2022	2023
Debt to Asset Ratio		35.82%	45.17%	41.34%
Operating Ratio		104.84%	104.72%	98.65%
Debt Service Coverage Ratio		1.23	(1.15)	1.90
Days Cash On Hand Ratio		226	151	223

LIC 9273 (5/22) Page 4 of 5

**Provider Name:** Eskaton (Eskaton Village Carmichael)

#### Historical Monthly Service Fees (Average Fee and Change Percentage)

Residence/Service [Year]	2020	%	2021	%	2022	%	2023	<u>%</u>
Studio	N/A	N/A	N/A	N/A	N/A	N/A	N/A	N/A
One Bedroom	4,430	3.50%	4,630	4.50%	4,854	4.85%	5,189	6.90%
Cottage/House	5,960	3.50%	6,228	4.50%	6,531	4.85%	6,982	6.90%
Assisted Living	5,803	3.50%	6,064	4.50%	6,358	4.85%	6,797	6.90%
Skilled Living	12,211	3.50%	12,766	4.50%	13,387	4.85%	14,318	6.90%
Special Care	7,527	3.50%	7,866	4.50%	8,248	4.85%	8,817	6.90%

#### **Comments from Provider:**

#### **Financial Ratio Formulas**

#### **Long-Term Debt to Total Assets Ratio**

Long Term Debt, less Current portion

**Total Assets** 

#### **Operating Ratio**

Total Operating Expenses - Depreciation Expense - Amortization Expense

Total Operating Revenues – Amortization of Deferred Revenue

#### **Debt Service Coverage Ratio**

Total Excess of Revenues Over Expenses
+ Interest, Depreciation, and Amortization
Expenses + Amortization of Deferred Revenue
+ Net Proceeds from Entrance Fees

**Annual Debt Service** 

#### **Days Cash On Hand Ratio**

Unrestricted Current Cash & Investments
+ Unrestricted Non-Current Cash and
Investments

(Operating Expenses - Depreciation - Amortization)/365

**NOTE:** These formulas are also used by the Continuing Care Accreditation Commission. For each formula, that organization also publishes annual median figures for certain continuing care retirement communities.

LIC 9273 (5/22) Page 5 of 5

# ESKATON ESKATON VILLAGE CARMICHAEL ATTACHMENT TO DISCLOSURE WORKSHEET

RESIDENT REPRESENTATIVE TO THE BOARD: The Eskaton Village Carmichael Resident Council (EVC Resident Council) elects a representative to the Eskaton Board of Directors (CCRC Representative) to serve a two year term. The CCRC Representative attends the four quarterly board meetings of Eskaton, including the full agenda of the annual Eskaton Board Retreat. The CCRC Representative is excluded only from executive sessions of the Eskaton Board. The CCRC Representative reports Eskaton Board actions and discussions back to the EVC Resident Council on a quarterly basis.

RESIDENT MEMBER OF THE BOARD: The EVC Resident Council nominates one resident (CCRC Director) to serve a nine year term on the Eskaton Board of Directors. The CCRC Director attends the four quarterly board meetings of Eskaton, including the full agenda of the annual Eskaton Board Retreat. The CCRC Director is not excluded from executive sessions of the Eskaton Board.

# PART 7 REPORT ON CCRC MONTHLY CARE FEES

#### FORM 7-1 REPORT ON CCRC MONTHLY CARE FEES

Complete **Form 7-1** to report the monthly care fee increase (MCFI) for **each** community operated by the Provider. If no adjustments were made during the reporting period for a community, indicate by checking the box below **Line [2]**. Providers must complete a separate Form 7-1 for each of their continuing care retirement communities.

- 1. On **Line 1**, enter the amount of monthly care fees for each level of care at the *beginning* of the reporting period.
- 2. On **Line 2**, indicate the percentage(s) of increase in fees implemented during the *reporting* period.
- 3. On **Line 3**, indicate the date the fee increase was implemented. If more than one (1) increase was implemented, indicate the date(s) for each increase.
- 4. Check each of the appropriate boxes.
- 5. Provide a detailed explanation for the increase in monthly care fees including the total dollar amount for the community overall and corresponding percentage increase for each level of care in compliance with the Health and Safety Code. The explanation shall set forth the reasons, by department cost centers, for any increase in monthly care fee. It must include if the change in monthly care fees is due to any actual or projected costs related to any other CCRC community or enterprise affiliated with the provider or parent company.

The methodology used to budget future costs should align with one or more of the following factors: "projected costs, prior year per capita costs and economic indicators." Describe the methodology used for single or multiple communities. If there are multiple MCFI percentages, i.e., by level of care, a separate explanation for each MCFI will be required.

Also, if there is a positive result of operations, the provider will need to explain how the funds will be used and/or distributed consistent with disclosures made in the applicable sections of the Continuing Care Contract.

This attachment should include the data used in the Monthly Care Fee Increase meeting presentation provided to residents, which will also include actual results and an explanation of any variances.

**NOTE:** Providers shall retain all documents related to the development of adjusted fees at their respective communities for a period of at least three years, i.e., budgets, statements of operations, cost reports, used near the end of the prior fiscal year to develop adjustments implemented in the current reporting period. These documents must be available for review upon request by the Department.

LIC 9270 (9/22) Page 1 of 3

### FORM 7-1 REPORT ON CCRC MONTHLY CARE FEES

		RESIDENTIAL LIVING	ASSISTED LIVING	MEMORY CARE	SKILLED NURSING			
1.	Monthly Care Fees at beginning of reporting period: (indicate range, if applicable)	\$4,794-7,355	\$6,562-7,837	\$8817-11,361	13860-16530			
2.	Indicate percentage of increase in fees imposed during reporting period: (indicate range, if applicable)	6.90%	6.90%	6.90%	6.90%			
	☐ Check here if monthly care fees at this community were no please skip down to the bottom of this form and specify the			` •	cked this box,			
3.	Indicate the date the fee increase was implemented: 01/01/202 (If more than one (1) increase was implemented, indicate the contract that it is the con		rease.)					
4.	Check each of the appropriate boxes:							
	☑ Each fee increase is based on the Provider's projected costs, prior year per capita costs, and economic indicators.							
	✓ All affected residents were given written notice of this fee increase at least 30 days prior to its implementation. Date of Notice: 10/31/2022 Method of Notice: Letters to residents							
	At least 30 days prior to the increase in fees, the design residents were invited to attend. <b>Date of Meeting:</b> 10/3		ve of the Provide	er convened a me	eting that all			
	At the meeting with residents, the Provider discussed are the amount of the increase, and the data used for calcu	•		ncrease, the basis	s for determining			
	☑ The Provider distributed the documents to all residents	by [Optional - che	ck all that apply]	:				
	☐ Emailed the documents to those residents for wh	om the provider h	ad email addres	ses on file				
	✓ Placed hard copies in resident cubby							
	Placed hard copies at designated locations							
	☑ Provided hard copies to residents upon request,	and/or						
	☐ Other: [please describe]							
	<b>☑</b> Date of Notice: 10/31/2022							

LIC 9270 (9/22)

	Ø	The Provider provided residence of Notice: 10/14/202	ts with at least 14 days advance notice of each meeting held to discuss the fee increases.			
	Z	0 0	vider, or the designated representative of the Provider posted the notice of, and the agenda ous place in the community at least 14 days prior to the meeting.			
		Date of Posting: 10/14/20	Location of Posting: Resident Mail Room			
	Providers evaluated the effectiveness of consultations during the annual budget planning process at a minimum two years by the continuing care retirement community administration. The evaluation, including any policies acrelating to cooperation with residents was made available to the resident association or its governing body, or, i exists, to a committee of residents at least 14 days prior to the next semiannual meeting of residents and the P governing body and posted a copy of that evaluation in a conspicuous location at each facility.					
		Date of Posting:	Location of Posting:			
5.	On an attached page, provide a detailed explanation for the increase in monthly care fees including the amount of the increase and compliance with the Health and Safety Code.					
	PROV	/IDER:_Eskaton	COMMUNITY: Eskaton Village Carmichael			

LIC 9270 (9/22) Page 3 of 3

# ATTACHMENT TO FORM 7-1 REPORT ON CCRC MONTHLY CARE FEES EXPLANATION FOR INCREASE IN MONTHLY CARE FEES ESKATON VILLAGE CARMICHAEL

The goal of Eskaton Village Carmichael's annual budgeting and rate setting process is to establish a financial plan that is sufficient to meet the needs of its residents and support the mission of the organization.

Eskaton Village Carmichael's rate setting methodology is derived from a process that considers the anticipated cost of providing care and services, reasonable operating margins necessary to ensure the sustainability of the community, and the organizational mission. The cost of providing care and services is analyzed in the annual budget process. This budget process starts with the historic costs of providing care, which are then adjusted for known and anticipated changes expected in the budget period. Contractual obligations and market factors are considered when estimating the costs of providing care. After the expense budget is established, an analysis of monthly rates is performed to ensure that the rates are adequately adjusted to cover the anticipated changes in future operating costs. Monthly care fees were increased by 6.9% for all levels of care in 2023. Anticipated cost increases included higher labor costs and normal inflationary cost increases related to purchases of supplies and services.

Labor costs were expected to increase in excess of 5% in 2023 due to minimum wage requirements in California increasing from \$15.00 per hour to \$15.50 per hour (3.3%) and the indirect effects that increase would have on all wages, in addition to standard merit-based increases.

Supplies and purchased service costs were estimated to increase commensurate with the consumer price index, which as of October 2022 (the period when the budget was finalized) reflected an increase of 6.0% to 8.3% for San Francisco-Oakland-Hayward and Western Cities with populations under 2.5 million, the market areas most relevant to Sacramento, California.

The projected 2023 net operating income shown on the following page allows the community to reinvest in the physical plant, thereby maintaining the quality of the facilities for current residents and ensuring the continued marketability of the community to prospective residents. Additionally, positive net operating income ensures that the community will be able to fund unexpected costs or capital needs, and continue its mission to enhance the quality of life of seniors through innovative health, housing and social services.

#### FORM 7-1 ATTACHMENT FISCAL YEAR 2023 MONTHLY CARE FEE INCREASE (MCFI) (in thousands) ESKATON VILLAGE CARMICHAEL

		2021	2022	2023
1	2021 Operating Expenses (audited)	(30,553)		
2	2022 Operating Expenses		(30,559)	
3	Projected 2023 Operating Expenses			(30,691)
4	Projected 2023 Revenue without a MCFI			36,078
5	Projected 2023 Net Operating Income without a MCFI			5,387
6	Projected 2023 Revenue with MCFI 6.90%			37,999
7	Projected 2023 Net Operating Income After 6.90% MCFI			7,308

Monthly Care Fee Increase: 6.90%

#### Notes:

Total increase in revenues related to monthly care fee increase is estimated at \$1,921,000 Total projected increase in expenses is estimated at \$132,000 EVC 2023 principal due on debt was \$1,411,382



# Eskaton Village Carmichael 2023 Budget Review Meeting

October 31, 2022

## EVC 2023 Budget Review Meeting

#### Agenda

- Current Economic Conditions
- Senior Living Response to Inflation
- Expenses
- Revenue
- Capital Expenditures
- 2023 Rate Increase





# Current Economic Environment

#### **Economic Environment**

- Inflation has risen by more than 8%
- Social Security increasing by 8.7%
  - Largest increase in 40 years
- Our cost of care is increasing
  - We are seeing increases in the cost associated with providing care in nearly every expense category.





## Senior Living Industry Response to Inflation

#### Industry Response to Inflation

- Many organizations made mid-year increases in 2022.
  - Eskaton did not.
- We have indications that many senior living operators are increasing rates in excess of 9%.



#### Industry Response to Inflation

- Recent WSJ article reported a resident's experience from Sunrise Senior Living.
- She received a 10.2% increase in 2022, an inflation-related daily fee of \$25 (approximately \$750 a month), and another 9.7% increase anticipated for 2023.





Expenses

- Labor is Eskaton's largest operation expense.
- Employees are demanding higher wages than ever before. In many cases a competitive salary is the top wage in the market place.



- It's our goal to retain the high quality caregivers and staff our residents know and rely on.
- During 2022 Eskaton made more than \$4M in unbudgeted salary increases to caregivers and dining services to retain and recruit top talent.



- Minimum wage is increasing from \$15.00 to \$15.50 on January 1.
  - "Ripple effect," longevity increases, merit increases and market rate increases
- EVC is budgeting an additional 8.2% salary increase for 2023.
- Cost of employee health plan increasing.



- Year over year salaries increasing by \$874,000.
- Year over year health plan cost increasing by \$177,000.
- Total year over year labor expenses increasing by \$1,051,000.



## Labor Expenses Personnel Changes

- Adding position in Resident Services for room set-up and support. Eliminated one Food Service Supervisor by attrition.
- Eliminated MCC position. RCC and Wellness Nurse will manage both ALU and MCU.
- Eliminated Lead Housekeeper position. (Vacant for a year.)
- Small CNA decrease from 17.8 FTEs to 17.3 FTEs.



#### Insurance Expenses

- Property insurance is budgeted to increase 10% due to increased premiums from fires in the Western US.
- Changes to laws within the State are driving up costs to insurance companies, so those costs are being passed to us.



Utility Expenses

- PG&E is increasing rates by 18% in 2023.
- All other utilities expected to increase by at least 5%



### Other Operating Costs

- All other operating costs are expected to increase by a minimum of 5-6%
- Food, fuel, and supplies costs are on the rise.



#### Total Operating Expenses

- Year over year total operating expenses increasing by \$1,749,580.
  - ILU = \$727,623
  - ALU = \$160,973
  - MCU = \$121,937
  - SNF = \$739,047





Revenue

#### Occupancy

- Economic conditions have impacted occupancy
  - Occupancy drives revenue
  - YTD ILU occupancy 94.9% vs. budget of 97.3%
  - YTD ALU occupancy 91.4% vs. budget of 94.7%
  - YTD MCU occupancy 91.6% vs. budget of 91.7%
  - YTD SNF occupancy 82.8% vs. budget of 87.3%



#### Membership Resales

- Economic conditions have impacted resales:
  - YTD resales at 22 vs. budget of 26.25
  - Current memberships for sale are 18
    - Last year at this time there were 7 memberships for sale
    - Pipeline is strong, but decision-making is slower due to investment and housing markets



#### 2023 Budgeted Occupancy

- ILU gradual increase beginning 96.3% and ending at 98.0%
- ALU gradual increase beginning 94.7% and ending at 97.4%
- MCU average occupancy budgeted at 95%
- SNF average occupancy budgeted at 95%



#### Total Operating Revenue

- Year over year budgeted net operating revenue increasing by \$2,660,723
  - ILU = \$1,590,054
  - ALU = \$273,088
  - MCU = \$209, 592
  - SNF = \$607,998



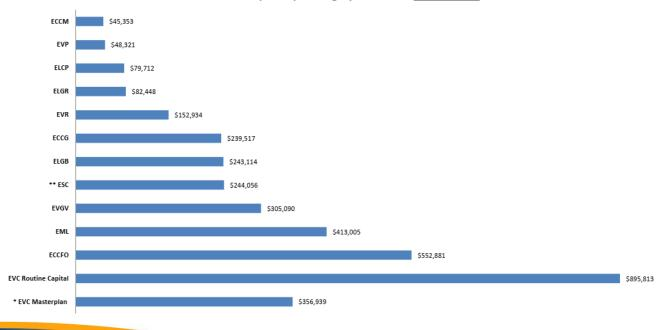
	2022 Budget	2023 Budget	% Change
Revenue	36,633,597	39,308,329	7.32%
Operating Expenses	24,775,706	26,519,286	7.06%
Operating Margin	11,857,891	12,789,043	7.85%
Total Fixed Expenses	5,715,947	4,276,178	(20.15%)
Net Operating Income	6,141,944	8,512,865	30.91%



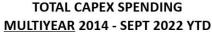


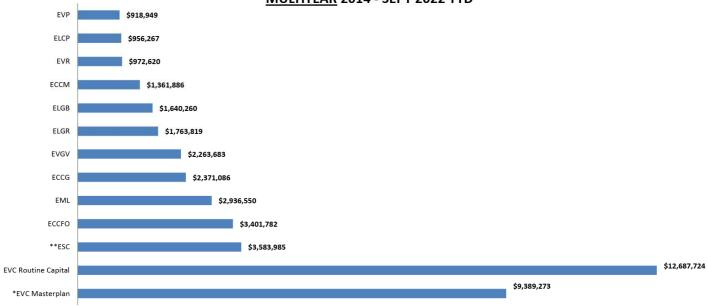
# Capital Expenditures

#### Consolidated Capital Spending By Location - SEPTEMBER YTD 2022











- ILU Apartment Building Fire Alarm Enhancement
- New Exterior Paint
- Handicapped Parking Spaces Improvements



- Replace Exterior Signage
- Add Accessible Walkway at Fitness Center
- Continue ILU cottage and apartment renovations



- Landscape improvements
- Refurbishing Game Room 205 and 206
- Replace Main Dining Room Carpet



- Refurbish ALU Dining Room
- Refurbish ALU Library
- New Living Room Furniture in MCU



- Update Patient Rooms in SNF
- Replacement of aged kitchen and housekeeping equipment
- Proactive replacement of HVAC units



Capital Spending Projects 2023

Replacement of indoor signage





## Rate Increase for 2023

Rate Increase for 2023

6.9% ILU, ALU, MCU, SNF

(Lowest Increase of all Eskaton Communities)



Ancillary Fee Increase for 2023

Approximately 6.9% ILU, ALU, MCU, SNF

(i.e., Guest meals, guest rooms, extra housekeeping/maintenance, etc.)





Thank you!